

Lane County

Tax Distribution Detail

For March 1-31, 2024

Funds Distributed on April 11, 2024





To all Lane County Taxing Districts:

Below is a summary, and detailed documents, showing the amount paid to your district either by LGIP deposit or by ACH on April 11, 2024 for taxes collected 03-01-24 through 03-31-24.

The summary sheets are in alphabetical order however you may notice we have combined information for those of you who collect for multiple districts.

To find your detailed Fund Revenue Distribution sheet(s), please do a search (**Ctrl+F**) for your specific identifying fund-code located to the left of your district name. If you need to search for multiple districts, utilize Adobe's prior screen navigation keyboard shortcut (**Alt + Left Arrow**) which acts as a browser "back" button.

These reports are also available on our website at https://lanecounty.org/cms/One.aspx?
portalId=3585881&pageId=4082568

If you have any questions please contact:

- Kozue Perrault at kozue.perrault@lanecountyor.gov
- Seth Tilton at seth.m.tilton@lanecountyor.gov

^{*}Please note: Since early 2017, Lane County has posted all tax distribution reports online. Please note that Lane County will no longer be providing year end summary reports. All distribution information will be available at our website anytime. Please contact us if you need any assistance navigating to our website or obtaining your districts detailed information.



Fund-Code 45-4114	<u>District Name</u> Alsea School District 7J	<u>Tax Distribution</u> 55.98	CG UR Taxes	Total 55.98
60-6004	Bailey Spencer Rural Fire Protection District	666.66		666.66
45-4052 47-4521	Bethel School District 52 Bethel School District 52 Bond	74,305.21 25,243.37		74,305.21 25,243.37
45-4090	Blachly School District	1,439.23		1,439.23
67-6705	Blue River Water District	83.35		83.35
50-5005	City of Coburg	3,591.34		3,591.34
50-5006	Coburg Urban Renewal	1,733.19		1,733.19
50-5010	City of Cottage Grove	21,932.26	0.35	21,932.61
50-5015 50-5160	City of Creswell Creswell Urban Renewal	4,619.77 432.19		4,619.77 432.19
50-5030	City of Eugene	559,388.24		559,388.24
50-5031	Eugene Urban Renewal Downtown	10,575.52		10,575.52
50-5033	Eugene Urban Renewal Riverfront	15,789.48		15,789.48
50-5035	City of Florence	11,995.08		11,995.08
50-5040	City of Junction City	13,685.37		13,685.37
50-5045	City of Lowell	756.71		756.71
50-5050	City of Oakridge	4,888.13		4,888.13
50-5055 50-5057 50-5056 81-8101 81-8102	City of Springfield Glenwood Urban Renewal Dist. Springfield Downtown UR LC Metropolitan WW Service District LANE COUNTY MWWSDIL	150,652.68 5,788.47 6,997.45 3.41 0.25		150,652.68 5,788.47 6,997.45 3.41 0.25
50-5060	City of Veneta	7,504.34		7,504.34
50-5065	City of Westfir	569.76		569.76
60-6008 62-6008	Coburg Rural Fire Protection District Coburg Rural Fire Protection District - BOND	3,069.50 3.26		3,069.50 3.26
45-4040	Creswell School District 40	21,859.92		21,859.92
67-6707	Creswell Water Control District	9.26		9.26
45-4066	Crow-Applegate-Lorane School District 66	8,271.30		8,271.30
05-0000	Lane Education Service District	33,684.90	0.01	33,684.91
45-4071	Lowell School District 71	6,893.70		6,893.70
45-4079	Marcola School District 79J	5,700.95		5,700.95
68-9010	Dearborn Island Water Control	1.17		1.17
60-6020	Dexter Rural Fire Protection District	2,021.33		2,021.33
74-0000	Dexter Sanitary Dist.	74.79		74.79
60-6028	Eugene Rural Fire Protection District	1,732.08		1,732.08



Fund-Code 45-4004	<u>District Name</u> Eugene School District 4J	Tax Distribution 578,972.75	<u>CG UR Taxes</u> <u>Total</u> 578,972.75	_
69-6925	Fern Ridge Library District	3,186.94	3,186.94	4
45-4028	Fern Ridge School District 28J	30,404.23	30,404.23	3
68-6830	Fertile District Improvement	0.49	0.49	9
50-5043	Florence Urban Renewal	2,937.45	2,937.4:	5
67-6710	Glenwood Water District	703.86	703.86	6
60-6048	Pleasant Hill - Goshen Rural Fire Protection District	4,338.50	4,338.50	0
45-4155 47-4111 45-4055	Harrisburg School District 7 HARRISBURG SCHOOL DISTRICT Harrisburg School District/Wyatt BOND	811.36 257.55 0.03	811.36 257.5 0.00	5
60-6034	Hazeldell Fire District	708.91	708.9	1
67-6715	Heceta Water District	3.44	3.44	4
60-6036	Junction City Rural Fire Protection District	6,444.58	6,444.58	8
45-4069	Junction City School District 69	33,469.09	33,469.09	9
68-6835 68-6836	Junction City Water Control District Junction City Water Control District-SPECIAL	1,343.30 163.59	1,343.30 163.59	
60-6039	Lake Creek Rural Fire Protection District	546.59	546.59	9
48-4180	Lane Community College	144,581.51	0.06 144,581.5	7
24-1789 24-1900 290-1706 295-3626 36-1706 56-0000 56-0001 24-1000 24-1001 24-0000 24-0109	LANE COUNTY General Fund LANE COUNTY General Fund (Late file penalty) Lane County Local Option Lane County Parks Local Option Lane County General Obligation Bonds CAFR Interest Tier 1 CAFR Interest Tier 2 PREPAYMENTS REFUNDS & OVER/SHORT LC - REVENUE Lane County Misc Fees	195,038.52 1,825.09 84,207.96 19,538.49 139.47 58,432.48 16,913.54 20,253.12 -289,468.21 3,586.38 1,961.75	0.08 195,038.66 1,825.09 84,207.96 19,538.49 139.4' 58,432.46 16,913.54 20,253.11 (289,468.2 3,586.36 1,961.75	9 6 9 7 8 4 2 1)
60-6040 60-6030	Lane Fire Authority Lane County Fire District #1	24,600.94 89.69	24,600.9 ⁴ 89.69	
69-6950	Lane Library District	1,924.58	1,924.58	8
45-4143 45-4165	Lincoln County School District 143 Lincoln County School District 165	1,103.18 0.11	1,103.18 0.1	8
45-4170	Linn-Benton-Lincoln ESD	134.24	134.24	4
60-6042	Lorane Rural Fire Protection District	483.96	483.90	6
60-6044	Lowell Rural Fire Protection District	2,399.24	2,399.24	4
60-6060	Mapleton Fire Department	397.68	397.68	8
45-4032	Mapleton School District 32	3,942.42	3,942.42	2



Fund-Code 67-6725	<u>District Name</u> Marcola Water District	<u>Tax Distribution</u> 56.65	CG UR Taxes	Total 56.65
60-6072 62-6072	McKenzie Fire & Rescue McKenzie Fire & Rescue BOND	6,740.92 0.02		6,740.92 0.02
67-6727	McKenzie Palisades Water Supply Corp	26.67		26.67
45-4068	McKenzie School District 68	7,739.92		7,739.92
60-6045	Mohawk Valley Rural Fire Protection District	3,561.04		3,561.04
60-6046	Monroe Rural Fire Protection District	129.65		129.65
45-4102	Monroe School District 1J	350.24		350.24
64-0000	Noti Lighting	0.01		0.01
45-4076	Oakridge School District 76	7,184.99		7,184.99
55-0000 55-0001 55-0002 55-0003	Oregon Dept. of Forestry Oregon Dept. of Forestry Oregon Dept. of Forestry Oregon Dept. of Forestry	1,326.97 1,307.29 2,309.28 2,471.69		1,326.97 1,307.29 2,309.28 2,471.69
57-0000	Manufactured Structure Ombudsman Fee	187.53		187.53
242-5766	Lane County Ext Svc Local Option - OSU	4,188.11		4,188.11
45-4001	Pleasant Hill School District 1	19,425.74		19,425.74
75-0000	Port of Siuslaw	1,456.91		1,456.91
67-6735	Rainbow Water & Fire District	6,635.69		6,635.69
70-7010	River Road Park & Rec District	8,478.13		8,478.13
68-6845	River Road Water Control Subdistrict 1	11.75		11.75
67-6740	River Road Water District	4,420.78		4,420.78
60-6052	Santa Clara Rural Fire Protection District	4,663.87		4,663.87
67-6900	Shangri La Water District	236.96		236.96
69-6975	Siuslaw Public Library District	4,483.02		4,483.02
60-6056	Siuslaw Rural Fire Protection District	12,069.70		12,069.70
45-4097	Siuslaw School District 97J	39,862.23		39,862.23
60-6065 60-6064 60-6012	South Lane Co. Fire & Rescue South Lane Co. Fire Protection District South Lane Co. Fire & Rescue(Creswell RFPD)	14,003.14 0.88 0.68	0.06	14,003.20 0.88 0.68
45-4045	South Lane School District 45J	45,996.73	0.39	45,997.12
45-4019	Springfield School District 19	152,374.16		152,374.16
60-6068	Swisshome Deadwood Rural Fire Protection District	342.58		342.58
60-6075	Upper McKenzie Rural Fire Protection District	1,004.63		1,004.63
68-6885	Upper Willamette Soil and Water District	9,227.22		9,227.22
50-5061	Veneta Urban Renewal Agency	3,658.05		3,658.05



Fund-Code	District Name]	Tax Distribution	CG UR Taxes	<u>Total</u>
65-0000	Western Lane Ambulance District		7,043.86		7,043.86
60-6080	Willakenzie Rural Fire Protection District		2,564.89		2,564.89
70-7020	Willamalane Park & Rec District		48,863.44		48,863.44
60-6084	Zumwalt Rural Fire Protection District		1,402.70		1,402.70
<u>Total</u>		\$	2,388,207.12	\$ 0.95	2,388,208.07

City of Cottage Grove Urban Renewal Distribution

Taxing District		Percent of Total	Amount istributed
Lane County Lane County Bond	24-1789	7.7604103% 0.9488338%	\$ 0.07 0.01
City of Cottage Grove	50-5010	37.6645500%	0.35
Lane Community College	48-4180	3.7800708%	0.04
LCC Bond	40-4100	1.5868848%	0.02
Lane ESD	05-0000	1.3628038%	0.01
South Lane School Dist.	45-4045	29.0218586%	0.28
South Lane SD Bond	45-4045	11.5642936%	0.11
South Lane RFPD	60-6065	6.3102943%	 0.06
			\$ 0.95

Any amount collected for the Row River Urban Renewal that pertains to your district Has been added to the Fund Revenue Distribution for your LGP or Bank Deposit Total.



District	Fund	Account	Description	Year	Period Revenue
LANE CO	OUNTY				
	24-1789	LANE COUNTY			
		24-1789-27101	Revenue	2023	\$152,800.99
				2022	\$20,665.05
				2021	\$5,838.48
				2020	\$6,358.22
				2019	\$187.74
				2018	\$4.34
				2016	\$151.29
				2015	\$18.76
				2014	\$0.48
				2013	\$187.03
				2012	\$208.86
				2011	\$141.95
				2010	\$13.65
				2008	\$0.59
				2007	\$0.33
				2005	\$50.29
				2004	\$39.59
				2002	\$8.39
				1999	\$15.93
		24-1789-27102	Interest Revenue	2023	\$1,762.72
				2022	\$2,218.33
				2021	\$1,293.23
				2020	\$2,067.62
				2019	\$73.59
				2018	\$2.29
				2016	\$112.76
				2015	\$15.49
				2014	\$0.45
				2013	\$197.33
				2012	\$241.79
				2011	\$177.53
				2010	\$18.40
				2008	(\$4.38)
				2007	\$0.56
				2005	\$94.40
				2004	\$78.15
				1999	\$39.75
		24-1789-27103	Refund Interest Revenue	2024	(\$43.45)
				Fund Total:	\$195,038.52
	24-1900				
		24-1900-27101	Revenue	2023	\$1,412.18
				2022	\$211.65
				2021	\$50.82
				2020	\$64.09
				2019	\$1.63
				2018	\$0.03
				2016	\$1.13
				2015	\$0.12
				2013	\$1.32
				2012	\$1.53
				2011	\$1.21



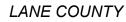


Fund Revenue Distribution For Period

From 03-01-2024 To 03-31-2024 District Fund **Period Revenue** Account Description Year 24-1900-27101 2010 \$0.12 Revenue 2008 \$0.00 2005 \$0.43 2004 \$0.30 2002 \$0.05 24-1900-27102 Interest Revenue 2023 \$16.32 2022 \$22.71 2021 \$11.25 2020 \$20.83 2019 \$0.64 2018 \$0.02 2016 \$0.84 2015 \$0.11 2013 \$1.39 2012 \$1.77 2011 \$1.52 2010 \$0.16 2008 (\$0.03)2005 \$0.81 2004 \$0.58 24-1900-27103 Refund Interest Revenue 2024 (\$0.44)**Fund Total:** \$1,825.09 LANE COUNTY EXT SVC LOCAL OPTION 242-5766015-27101 Revenue 2023 \$3,380.32 2022 \$456.95 2021 \$128.85 2020 \$75.24 2019 \$2.22 2018 \$0.05 2016 \$1.79 242-5766015-27102 Interest Revenue 2023 \$39.00 2022 \$49.04 2021 \$28.54 2020 \$24.49 2019 \$0.87 2018 \$0.03 2016 \$1.33 242-5766015-27103 Refund Interest Revenue 2024 (\$0.61)Fund Total: \$4,188.11 290-1706 LANE COUNTY LOCAL OPTION 290-1706-27101 2023 \$66,398.83 Revenue 2022 \$8,975.35 2021 \$2,531.28 2020 \$2,759.83 2019 \$81.43 2018 \$1.76 2016 \$45.33 2015 \$8.10 2014 \$0.21 2013 \$79.61 290-1706-27102 Interest Revenue 2023 \$765.96

2022

\$963.47





District	Fund	Account	Description	Year	Period Revenue
		290-1706-27102	Interest Revenue	2021	\$560.68
				2020	\$897.49
				2019	\$31.91
				2018	\$0.93
				2016	\$33.78
				2015	\$6.70
				2014	\$0.19
				2013	\$83.98
		290-1706-27103	Refund Interest Revenue	2024	(\$18.86)
				Fund Total:	\$84,207.96
	295-362	6290 LANE COUNTY PARKS LO	CAL OPTION		
		295-3626290-27101	Revenue	2023	\$19,316.09
		295-3626290-27102	Interest Revenue	2023	\$222.81
		295-3626290-27103	Refund Interest Revenue	2024	(\$0.41)
				Fund Total:	\$19,538.49
	36-1706	LANE COUNTY - BOND			
		36-1706-27101	Revenue	2014	\$0.04
				2013	\$15.84
				2012	\$18.22
				2011	\$12.76
				2010	\$1.20
				2008	\$0.05
				2007	\$0.03
				2005	\$5.11
				2004	\$4.05
				2002	\$1.10
				1999	\$2.41
		36-1706-27102	Interest Revenue	2014	\$0.04
				2013	\$16.72
				2012	\$21.09
				2011	\$15.96
				2010	\$1.62
				2008	(\$0.43)
				2007	\$0.05
				2005	\$9.59
				2004	\$8.00
				1999	\$6.02
				Fund Total:	\$139.47
	64-0000				
		64-0000-27102	Interest Revenue	2012	\$0.01
				Fund Total:	\$0.01



District Fund Account Description Year **Period Revenue** \$304,937.65 **District Total:** 2024 (\$63.77) Totals by Year: 2023 \$246,115.22 2022 \$33,562.55 2021 \$10,443.13 2020 \$12,267.81 2019 \$380.03 2018 \$9.45 2016 \$348.25 2015 \$49.28 2014 \$1.41 2013 \$583.22 2012 \$493.27 2011 \$350.93

2010

2008

2007

2005

2004

2002

1999

\$35.15

(\$4.20)

\$0.97

\$9.54

\$64.11

\$160.63

\$130.67



District	Fund	Account	Description	Year	Period Revenue
LANE C	OUNTY -	MISCELLANEOUS REVENUE			
	01-9000	D PREPAYMENTS			
		01-9000-27101-011	Prepay Suspense	2024	\$1,333.04
		01-9000-27101-025	Prepay Farm Deferrals	2024	\$8,927.32
		01-9000-27101-033	Prepay Clerical Error	2024	\$9,992.76
				Fund Total:	\$20,253.12
	1001	REFUNDS & OVER/SHORT			
		01-0000-11002	Over and Short	2024	\$45.69
		01-0000-27105	Refund	2024	(\$289,513.90)
				Fund Total:	(\$289,468.21)
	24-0000) LC - REVENUE			
		24-0000-27101	Revenue	2022	\$200.77
				2021	\$80.11
				2020	\$49.78
				2019	\$2,402.90
				2016	\$32.26
				2014	\$3.52
				2013	\$15.66
				2012	\$20.00
				2011	\$20.00
		24-2710450-46652	Warrant Recording Fee Revenue	2022	\$321.23
				2021	\$128.17
				2020	\$79.65
				2016	\$51.62
				2014	\$5.63
				2013	\$25.06
				2012	\$32.00
				2011	\$32.00
		24-2710460-46652	HCSD Recording Fee Revenue	2016	\$33.87
			Ç	2014	\$3.70
				2013	\$16.45
				2012	\$16.00
				2011	\$16.00
				Fund Total:	\$3,586.38
	24-0109	D LC - MISC FEES			
		24-0109-43370-040	Foreclosure Fee	2019	\$150.00
		24-0109-44450-020	Public Information(PTM)	2024	\$1.75
		24-0109-46684-020	AT Application Fee	2024	\$1,250.00
		24-0109-48985-040	Bank Return Item Fee	2023	\$420.00
				2022	\$70.00
				2021	\$35.00
				2020	\$35.00
				Fund Total:	\$1,961.75



District Fund Period Revenue Account Description Year **District Total:** (\$263,666.96) 2024 (\$267,963.34) Totals by Year: 2023 \$420.00 2022 \$592.00 2021 \$243.28 2020 \$164.43 2019 \$2,552.90 2016 \$117.75 2014 \$12.85 2013 \$57.17 2012 \$68.00

2011

\$68.00



District	Fund	Account	Description	Year	Period Revenue
STATE (OF OREG	ON			
	56-0000	CAFR INTEREST TIER 1			
		56-0000-27102	Interest Revenue	2023	\$12,739.71
				2022	\$15,539.57
				2021	\$8,737.52
				2020	\$14,397.59
				2019	\$513.90
				2018	\$15.79
				2016	\$761.90
				2015	\$104.52
				2014	\$3.15
				2013	\$1,330.92
				2012	\$1,543.16
				2011	\$1,147.74
				2010	\$120.78
				2008	\$71.09
				2007	\$3.68
				2005	\$633.14
				2004	\$517.44
				1999	\$250.88
				Fund Total:	\$58,432.48
	56-0001				
		56-0001-27102	Interest Revenue	2023	\$3,643.47
				2022	\$4,463.60
				2021	\$2,565.81
				2020	\$4,142.27
				2019	\$149.39
				2018	\$4.64
				2016	\$225.58
				2015	\$30.71
				2014	\$0.90
				2013	\$396.09
				2012	\$476.41
				2011	\$347.84
				2010	\$36.76
				2008	\$1.82
				2007	\$1.06
				2005	\$192.94
				2004	\$159.93
				1999	\$74.32
				Fund Total:	\$16,913.54

Page 1



District Fund Account Description Year **Period Revenue District Total:** \$75,346.02 2023 \$16,383.18 Totals by Year: 2022 \$20,003.17 2021 \$11,303.33 2020 \$18,539.86 2019 \$663.29 2018 \$20.43 2016 \$987.48 2015 \$135.23 2014 \$4.05 2013 \$1,727.01 2012 \$2,019.57 2011 \$1,495.58 2010 \$157.54 2008 \$72.91 2007 \$4.74 2005 \$826.08

2004

1999

\$677.37

\$325.20



District	Fund	Account	Description	Year	Period Revenue
CITY OF	COBUR	G			
	50-5005	CITY OF COBURG			
		50-5005-27101	Revenue	2023	\$2,867.66
				2022	\$384.47
				2021	\$109.26
				2020	\$119.03
				2019	\$3.41
				2018	\$0.07
				2016	\$2.43
				2015	\$0.29
				2014	\$0.01
				2013	\$2.53
				2012	\$3.18
				2011	\$2.21
				2010	\$0.21
				2008	\$0.01
				2005	\$0.90
				2004	\$0.68
				2002	\$0.14
				1999	\$0.26
		50-5005-27102	Interest Revenue	2023	\$20.31
				2022	\$25.70
				2021	\$15.18
				2020	\$24.09
				2019	\$0.84
				2018	\$0.02
				2016	\$1.11
				2015	\$0.15
				2013	\$1.64
				2012	\$2.28
				2011	\$1.69
				2010	\$0.19
				2008	(\$0.08)
				2007	\$0.01
				2005	\$1.04
				2004	\$0.83
				1999	\$0.40
		50-5005-27103	Refund Interest Revenue	2024	(\$0.81)
				Fund Total:	\$3,591.34



District Fund Period Revenue Account Description Year \$3,591.34 **District Total:** (\$0.81) 2024 Totals by Year: 2023 \$2,887.97 2022 \$410.17 2021 \$124.44 2020 \$143.12 2019 \$4.25 2018 \$0.09 2016 \$3.54 2015 \$0.44 2014 \$0.01 2013 \$4.17 2012 \$5.46 2011 \$3.90 2010 \$0.40 2008 (\$0.07)2007 \$0.01 2005 \$1.94

2004

2002

1999

\$1.51

\$0.14

\$0.66



District	Fund	Account	Description	Year	Period Revenue
CITY OF	COTTAC	GE GROVE			
	50-5010	CITY OF COTTAGE GROVE			
		50-5010-27101	Revenue	2023	\$17,477.93
				2022	\$2,361.29
				2021	\$667.13
				2020	\$720.75
				2019	\$21.14
				2018	\$0.49
				2016	\$17.14
				2015	\$2.13
				2014	\$0.05
				2013	\$21.33
				2012	\$23.90
				2011	\$16.74
				2010	\$1.61
				2008	\$0.06
				2007	\$0.04
				2005	\$5.72
				2004	\$3.98
				2002	\$0.87
				1999	\$1.72
		50-5010-27102	Interest Revenue	2023	\$123.95
				2022	\$157.79
				2021	\$92.75
				2020	\$145.80
				2019	\$5.13
				2018	\$0.16
				2016	\$7.86
				2015	\$1.08
				2014	\$0.03
				2013	\$13.84
				2012	\$17.00
				2011	\$12.87
				2010	\$1.33
				2008	(\$0.54)
				2007	\$0.04
				2005	\$6.60
				2004	\$4.83
				1999	\$2.65
		50-5010-27103	Refund Interest Revenue	2024	(\$4.93)
				Fund Total:	\$21,932.26



District Fund Account Description Year **Period Revenue** \$21,932.26 **District Total:** 2024 Totals by Year: (\$4.93) 2023 \$17,601.88 2022 \$2,519.08 2021 \$759.88 2020 \$866.55 2019 \$26.27 2018 \$0.65 2016 \$25.00 2015 \$3.21 2014 \$0.08 2013 \$35.17 2012 \$40.90 2011 \$29.61 2010 \$2.94 2008 (\$0.48)2007 \$0.08

2005

2004

2002

1999

\$12.32

\$8.81

\$0.87

\$4.37



District	Fund	Account	Description	Year	Period Revenue
CITY OF	CRESW	/ELL			
	50-501	5 CITY OF CRESWELL			
		50-5015-27101	Revenue	2023	\$3,678.28
				2022	\$497.63
				2021	\$141.31
				2020	\$154.73
				2019	\$4.61
				2018	\$0.10
				2016	\$3.61
				2015	\$0.44
				2014	\$0.01
				2013	\$4.48
				2012	\$5.01
				2011	\$3.35
				2010	\$0.32
				2008	\$0.01
				2005	\$1.00
				2004	\$0.71
				2002	\$0.13
				1999	\$0.22
		50-5015-27102	Interest Revenue	2023	\$26.08
				2022	\$33.24
				2021	\$19.66
				2020	\$31.31
				2019	\$1.12
				2018	\$0.03
				2016	\$1.65
				2015	\$0.23
				2014	\$0.01
				2013	\$2.90
				2012	\$3.57
				2011	\$2.57
				2010	\$0.26
				2008	(\$0.11)
				2007	\$0.01
				2005	\$1.16
				2004	\$0.86
				1999	\$0.33
		50-5015-27103	Refund Interest Revenue	2024	(\$1.06)
				Fund Total:	\$4,619.77



District Fund Period Revenue Account Description Year \$4,619.77 **District Total:** 2024 Totals by Year: (\$1.06) 2023 \$3,704.36 2022 \$530.87 2021 \$160.97 2020 \$186.04 2019 \$5.73 2018 \$0.13 2016 \$5.26 2015 \$0.67 2014 \$0.02 2013 \$7.38 2012 \$8.58 2011 \$5.92 2010 \$0.58 2008 (\$0.10)2007 \$0.01

2005

2004

2002

1999

\$2.16

\$1.57

\$0.13

\$0.55



District	Fund	Account	Description	Year	Period Revenue
CITY OF	EUGENI				
	50-5030	CITY OF EUGENE			
		50-5030-27101	Revenue	2023	\$445,380.63
				2022	\$59,933.54
				2021	\$17,190.38
				2020	\$18,763.33
				2019	\$552.15
				2018	\$12.94
				2016	\$439.37
				2015	\$54.46
				2014	\$1.38
				2013	\$538.41
				2012	\$599.94
				2011	\$407.38
				2010	\$40.79
				2008	\$1.73
				2007	\$1.07
				2005	\$162.38
				2004	\$129.33
				2002	\$24.52
				1999	\$43.93
		50-5030-27102	Interest Revenue	2023	\$3,158.31
				2022	\$4,005.23
				2021	\$2,390.42
				2020	\$3,795.22
				2019	\$133.55
				2018	\$4.16
				2016	\$201.20
				2015	\$27.47
				2014	\$0.79
				2013	\$349.07
				2012	\$426.86
				2011	\$313.11
				2010	\$33.66
				2008	(\$13.29)
				2007	\$0.97
				2005	\$187.39
				2004	\$156.92
				1999	\$67.30
		50-5030-27103	Refund Interest Revenue	2024	(\$127.76)
				Fund Total:	\$559,388.24



 District
 Fund
 Account
 Description
 Year
 Period Revenue

 District Total:
 \$559,388.24

 Totals by Year:
 2024
 (\$127.76)

Distric	t Total:	\$559,388.24
Totals by Year:	2024	(\$127.76)
	2023	\$448,538.94
	2022	\$63,938.77
	2021	\$19,580.80
	2020	\$22,558.55
	2019	\$685.70
	2018	\$17.10
	2016	\$640.57
	2015	\$81.93
	2014	\$2.17
	2013	\$887.48
	2012	\$1,026.80
	2011	\$720.49
	2010	\$74.45
	2008	(\$11.56)
	2007	\$2.04
	2005	\$349.77
	2004	\$286.25
	2002	\$24.52
	1999	\$111.23



District	Fund	Account	Description	Year	Period Revenue
CITY OF	FLORE	ICE			
	50-5035	CITY OF FLORENCE			
		50-5035-27101	Revenue	2023	\$9,502.68
				2022	\$1,290.04
				2021	\$380.81
				2020	\$416.72
				2019	\$12.32
				2018	\$0.28
				2016	\$10.10
				2015	\$1.26
				2014	\$0.03
				2013	\$14.12
				2012	\$13.89
				2011	\$9.59
				2010	\$1.04
				2008	\$0.04
				2007	\$0.03
				2005	\$3.77
				2004	\$2.96
				2002	\$0.62
				1999	\$1.39
		50-5035-27102	Interest Revenue	2023	\$67.39
				2022	\$86.22
				2021	\$52.97
				2020	\$84.28
				2019	\$2.97
				2018	\$0.09
				2016	\$4.62
				2015	\$0.64
				2014	\$0.02
				2013	\$9.16
				2012	\$9.88
				2011	\$7.37
				2010	\$0.87
				2008	(\$0.36)
				2007	\$0.03
				2005	\$4.35
				2004	\$3.59
				1999	\$2.12
		50-5035-27103	Refund Interest Revenue	2024	(\$2.82)
				Fund Total:	\$11,995.08



District Fund Period Revenue Account Description Year \$11,995.08 **District Total:** 2024 (\$2.82) Totals by Year: 2023 \$9,570.07 2022 \$1,376.26 2021 \$433.78 2020 \$501.00 2019 \$15.29 2018 \$0.37 2016 \$14.72 2015 \$1.90 2014 \$0.05 2013 \$23.28 2012 \$23.77 2011 \$16.96 2010 \$1.91 2008 (\$0.32)2007 \$0.06 2005 \$8.12

2004

2002

1999

\$6.55

\$0.62

\$3.51



District	Fund	Account	Description	Year	Period Revenue
CITY OF	JUNCTI	ON CITY			
	50-5040	CITY OF JUNCTION CITY			
		50-5040-27101	Revenue	2023	\$11,090.58
				2022	\$1,374.72
				2021	\$396.23
				2020	\$415.82
				2019	\$12.42
				2018	\$0.27
				2016	\$9.37
				2015	\$1.15
				2014	\$0.03
				2013	\$11.37
				2012	\$12.70
				2011	\$8.51
				2010	\$0.80
				2008	\$0.03
				2007	\$0.02
				2005	\$2.69
				2004	\$2.12
				2002	\$0.45
				1999	\$0.86
		50-5040-27102	Interest Revenue	2023	\$78.66
				2022	\$91.87
				2021	\$55.09
				2020	\$84.10
				2019	\$3.00
				2018	\$0.09
				2016	\$4.29
				2015	\$0.59
				2014	\$0.02
				2013	\$7.38
				2012	\$9.05
				2011	\$6.54
				2010	\$0.67
				2008	(\$0.26)
				2007	\$0.02
				2005	\$3.11
				2004	\$2.57
				1999	\$1.31
		50-5040-27103	Refund Interest Revenue	2024	(\$2.87)
				Fund Total:	\$13,685.37



District Fund Period Revenue Account Description Year \$13,685.37 **District Total:** 2024 (\$2.87) Totals by Year: 2023 \$11,169.24 2022 \$1,466.59 2021 \$451.32 2020 \$499.92 2019 \$15.42 2018 \$0.36 2016 \$13.66 2015 \$1.74 2014 \$0.05 2013 \$18.75 2012 \$21.75 2011 \$15.05 2010 \$1.47 2008 (\$0.23) 2007 \$0.04 2005 \$5.80

2004

2002

1999

\$4.69

\$0.45

\$2.17



District	Fund	Account	Description	Year	Period Revenue
CITY OF	LOWELI				
	50-5045	CITY OF LOWELL			
		50-5045-27101	Revenue	2023	\$609.62
				2022	\$79.37
				2021	\$23.06
				2020	\$21.87
				2019	\$0.65
				2018	\$0.01
				2016	\$0.53
				2015	\$0.07
				2013	\$0.68
				2012	\$0.76
				2011	\$0.50
				2010	\$0.05
				2008	\$0.00
				2005	\$0.15
				2004	\$0.11
				2002	\$0.02
				1999	\$0.04
		50-5045-27102	Interest Revenue	2023	\$4.31
				2022	\$5.27
				2021	\$3.19
				2020	\$4.44
				2019	\$0.14
				2016	\$0.25
				2015	\$0.03
				2013	\$0.43
				2012	\$0.53
				2011	\$0.39
				2010	\$0.04
				2008	(\$0.03)
				2005	\$0.17
				2004	\$0.14
				1999	\$0.07
		50-5045-27103	Refund Interest Revenue	2024	(\$0.15)
				Fund Total:	\$756.71



District Fund Period Revenue Account Description Year \$756.71 **District Total:** (\$0.15) 2024 Totals by Year: 2023 \$613.93 2022 \$84.64 2021 \$26.25 2020 \$26.31 2019 \$0.79 2018 \$0.01 2016 \$0.78 2015 \$0.10 2013 \$1.11 2012 \$1.29 2011 \$0.89 2010 \$0.09 2008 (\$0.03)2005 \$0.32 2004 \$0.25

2002

1999

\$0.02

\$0.11



District	Fund	Account	Description	Year	Period Revenue
CITY OF	OAKRIE)GE			
	50-5050	CITY OF OAKRIDGE			
		50-5050-27101	Revenue	2023	\$3,885.03
				2022	\$531.56
				2021	\$148.76
				2020	\$161.12
				2019	\$4.79
				2018	\$0.11
				2016	\$3.86
				2015	\$0.48
				2014	\$0.01
				2013	\$5.21
				2012	\$5.93
				2011	\$4.10
				2010	\$0.40
				2008	\$0.02
				2007	\$0.01
				2005	\$1.45
				2004	\$1.15
				2002	\$0.25
				1999	\$0.53
		50-5050-27102	Interest Revenue	2023	\$27.53
				2022	\$35.53
				2021	\$20.71
				2020	\$32.60
				2019	\$1.16
				2018	\$0.04
				2016	\$1.78
				2015	\$0.25
				2014	\$0.01
				2013	\$3.39
				2012	\$4.21
				2011	\$3.15
				2010	\$0.34
				2008	(\$0.13)
				2007	\$0.01
				2005	\$1.67
				2004	\$1.40
				1999	\$0.81
		50-5050-27103	Refund Interest Revenue	2024	(\$1.10)
				Fund Total:	\$4,888.13



District Fund Period Revenue Account Description Year \$4,888.13 **District Total:** 2024 (\$1.10) Totals by Year: 2023 \$3,912.56 2022 \$567.09 2021 \$169.47 2020 \$193.72 2019 \$5.95 2018 \$0.15 2016 \$5.64 2015 \$0.73 2014 \$0.02 2013 \$8.60 2012 \$10.14 2011 \$7.25 2010 \$0.74 2008 (\$0.11)2007 \$0.02 2005 \$3.12

2004

2002

1999

\$2.55

\$0.25

\$1.34



District	Fund	Account	Description	Year	Period Revenue
CITY OF	SPRING	FIELD			
	50-5055	CITY OF SPRINGFIELD			
		50-5055-27101	Revenue	2023	\$119,847.85
				2022	\$16,368.25
				2021	\$4,579.54
				2020	\$5,000.18
				2019	\$151.07
				2018	\$3.28
				2016	\$115.17
				2015	\$14.24
				2014	\$0.39
				2013	\$151.13
				2012	\$168.29
				2011	\$114.11
				2010	\$10.95
				2008	\$0.48
				2007	\$0.23
				2005	\$33.91
				2004	\$26.63
				2002	\$4.72
				1999	\$9.53
		50-5055-27102	Interest Revenue	2023	\$849.86
				2022	\$1,093.87
				2021	\$636.80
				2020	\$1,011.39
				2019	\$36.56
				2018	\$1.06
				2016	\$52.76
				2015	\$7.21
				2014	\$0.23
				2013	\$98.01
				2012	\$119.76
				2011	\$87.73
				2010	\$9.07
				2008	(\$3.68)
				2007	\$0.24
				2005	\$39.13
				2004	\$32.31
				1999	\$14.62
		50-5055-27103	Refund Interest Revenue	2024	(\$34.20)
				Fund Total:	\$150,652.68



 District
 Fund
 Account
 Description
 Year
 Period Revenue

 District Total: \$150,652.68

District	Total:	\$150,652.68
Totals by Year:	2024	(\$34.20)
	2023	\$120,697.71
	2022	\$17,462.12
	2021	\$5,216.34
	2020	\$6,011.57
	2019	\$187.63
	2018	\$4.34
	2016	\$167.93
	2015	\$21.45
	2014	\$0.62
	2013	\$249.14
	2012	\$288.05
	2011	\$201.84
	2010	\$20.02
	2008	(\$3.20)
	2007	\$0.47
	2005	\$73.04
	2004	\$58.94
	2002	\$4.72
	1999	\$24.15



District	Fund	Account	Description	Year	Period Revenue
CITY OF	VENETA				
	50-5060	CITY OF VENETA			
		50-5060-27101	Revenue	2023	\$5,985.01
				2022	\$803.43
				2021	\$231.01
				2020	\$245.71
				2019	\$7.21
				2018	\$0.16
				2016	\$5.81
				2015	\$0.72
				2014	\$0.02
				2013	\$7.08
				2012	\$8.37
				2011	\$5.76
				2010	\$0.54
				2008	\$0.02
				2007	\$0.01
				2005	\$1.53
				2004	\$1.13
				2002	\$0.21
				1999	\$0.42
		50-5060-27102	Interest Revenue	2023	\$42.44
				2022	\$53.73
				2021	\$32.13
				2020	\$49.71
				2019	\$1.73
				2018	\$0.05
				2016	\$2.66
				2015	\$0.37
				2014	\$0.01
				2013	\$4.59
				2012	\$5.95
				2011	\$4.43
				2010	\$0.45
				2008	(\$0.17)
				2007	\$0.01
				2005	\$1.77
				2004	\$1.37
				1999	\$0.64
		50-5060-27103	Refund Interest Revenue	2024	(\$1.68)
				Fund Total:	\$7,504.34



District Fund Period Revenue Account Description Year \$7,504.34 **District Total:** 2024 Totals by Year: (\$1.68) 2023 \$6,027.45 2022 \$857.16 2021 \$263.14 2020 \$295.42 2019 \$8.94 2018 \$0.21 2016 \$8.47 2015 \$1.09 2014 \$0.03 2013 \$11.67 2012 \$14.32 2011 \$10.19 2010 \$0.99 2008 (\$0.15) 2007 \$0.02 2005 \$3.30

2004

2002

1999

\$2.50

\$0.21

\$1.06



District	Fund	Account	Description	Year	Period Revenue
CITY OF	WESTF	IR			
	50-506	5 CITY OF WESTFIR			
		50-5065-27101	Revenue	2023	\$451.04
				2022	\$62.82
				2021	\$17.70
				2020	\$19.39
				2019	\$0.57
				2018	\$0.01
				2016	\$0.49
				2015	\$0.05
				2013	\$0.58
				2012	\$0.63
				2011	\$0.44
				2010	\$0.04
				2008	\$0.00
				2005	\$0.16
				2004	\$0.13
				2002	\$0.03
				1999	\$0.04
		50-5065-27102	Interest Revenue	2023	\$3.21
				2022	\$4.17
				2021	\$2.48
				2020	\$3.93
				2019	\$0.12
				2016	\$0.23
				2015	\$0.03
				2013	\$0.38
				2012	\$0.45
				2011	\$0.34
				2010	\$0.04
				2008	(\$0.02)
				2005	\$0.18
				2004	\$0.15
				1999	\$0.08
		50-5065-27103	Refund Interest Revenue	2024	(\$0.13)
				Fund Total:	\$569.76



District Fund Period Revenue Account Description Year \$569.76 **District Total:** 2024 (\$0.13) Totals by Year: 2023 \$454.25 2022 \$66.99 2021 \$20.18 2020 \$23.32 2019 \$0.69 2018 \$0.01 2016 \$0.72 2015 \$0.08 2013 \$0.96 2012 \$1.08 2011 \$0.78 2010 \$0.08 2008 (\$0.02)2005 \$0.34 2004 \$0.28

2002

1999

\$0.03



District	Fund	Account	Description	Year	Period Revenue
BAILEY S	SPENCE	R RURAL FIRE PROTECTION DIS			
	60-6004	4 BAILEY SPENCER RFPD			
		60-6004-27101	Revenue	2023	\$537.77
				2022	\$67.97
				2021	\$19.32
				2020	\$21.03
				2019	\$0.63
				2018	\$0.01
				2016	\$0.50
				2015	\$0.05
				2013	\$0.63
				2012	\$0.68
				2011	\$0.45
				2010	\$0.04
				2008	\$0.00
				2005	\$0.16
				2004	\$0.13
				2002	\$0.03
				1999	\$0.05
		60-6004-27102	Interest Revenue	2023	\$3.80
				2022	\$4.53
				2021	\$2.68
				2020	\$4.27
				2019	\$0.14
				2016	\$0.23
				2015	\$0.03
				2013	\$0.40
				2012	\$0.48
				2011	\$0.35
				2010	\$0.04
				2008	(\$0.02)
				2005	\$0.19
				2004	\$0.15
				1999	\$0.08
		60-6004-27103	Refund Interest Revenue	2024	(\$0.14)
				Fund Total:	\$666.66



District Fund Period Revenue Account Description Year \$666.66 **District Total:** 2024 (\$0.14) Totals by Year: 2023 \$541.57 2022 \$72.50 2021 \$22.00 2020 \$25.30 2019 \$0.77 2018 \$0.01 2016 \$0.73 2015 \$0.08 2013 \$1.03 2012 \$1.16 2011 \$0.80 2010 \$0.08 2008 (\$0.02)2005 \$0.35 2004 \$0.28

2002

1999

\$0.03



District Fund	Account	Description	Year	Period Revenue
COBURG RURA	AL FIRE PROTECTION DISTRICT			
60-60	08 COBURG RFPD			
	60-6008-27101	Revenue	2023	\$2,449.65
			2022	\$329.97
			2021	\$93.98
			2020	\$101.92
			2019	\$2.96
			2018	\$0.06
			2016	\$1.91
			2015	\$0.24
			2014	\$0.01
			2013	\$2.17
			2012	\$2.61
			2011	\$1.78
			2010	\$0.17
			2008	\$0.01
			2005	\$0.66
			2004	\$0.51
			2002	\$0.11
			1999	\$0.22
	60-6008-27102	Interest Revenue	2023	\$17.37
			2022	\$22.04
			2021	\$13.10
			2020	\$20.62
			2019	\$0.72
			2018	\$0.02
			2016	\$0.87
			2015	\$0.12
			2013	\$1.39
			2012	\$1.85
			2011	\$1.37
			2010	\$0.15
			2008	(\$0.07)
			2005	\$0.76
			2004	\$0.62
			1999	\$0.32
	60-6008-27103	Refund Interest Revenue	2024	(\$0.69)
			Fund Total:	\$3,069.50
62-60				
	62-6008-27101	Revenue	2016	\$0.22
			2015	\$0.03
			2013	\$0.36
			2012	\$0.48
			2011	\$0.34
			2010	\$0.04
			2008	\$0.00
			2005	\$0.20
			2004	\$0.17
			1999	\$0.01
	62-6008-27102	Interest Revenue	2016	\$0.09
			2015	\$0.01
			2013	\$0.23
			2012	\$0.35



Run: 4/3/2024 10:51:40 AM

LANELY

District	Fund	Account	Description		Year	Period Revenue
		62-6008-27102	Interest Revenue		2011	\$0.26
					2010	\$0.03
					2008	(\$0.02)
					2005	\$0.23
					2004	\$0.21
					1999	\$0.02
				Fund	Total:	\$3.26
				District	Total:	\$3,072.76
				Totals by Year:	2024	(\$0.69)
					2023	\$2,467.02
					2022	\$352.01
					2021	\$107.08
					2020	\$122.54
					2019	\$3.68
					2018	\$0.08
					2016	\$3.09
					2015	\$0.40
					2014	\$0.01
					2013	\$4.15
					2012	\$5.29
					2011	\$3.75
					2010	\$0.39
					2008	(\$0.08)
					2005	\$1.85
					2004	\$1.51
					2002	\$0.11
					1999	\$0.57



District Fund Account	Description	Year	Period Revenue
CRESWELL RURAL FIRE PROTECTION DISTR	RICT		
60-6012 CRESWELL RFPD			
60-6012-27101	Revenue	2002	\$0.12
		1999	\$0.22
60-6012-27102	Interest Revenue	1999	\$0.34
		Fund Total:	\$0.68
		District Total:	\$0.68
		Totals by Year: 2002	\$0.12
		1999	\$0.56



District Fu	nd Account	Description	Year	Period Revenue
DEXTER RU	RAL FIRE PROTECTION DISTRIC	т		
60-	6020 DEXTER RFPD			
	60-6020-27101	Revenue	2023	\$1,637.31
			2022	\$221.95
			2021	\$49.66
			2020	\$54.02
			2019	\$1.58
			2018	\$0.04
			2016	\$1.29
			2015	\$0.16
			2013	\$1.58
			2012	\$1.78
			2011	\$1.53
			2010	\$0.15
			2008	\$0.01
			2005	\$0.37
			2004	\$0.29
			2002	\$0.05
			1999	\$0.11
	60-6020-27102	Interest Revenue	2023	\$11.64
			2022	\$14.84
			2021	\$6.90
			2020	\$10.93
			2019	\$0.37
			2018	\$0.01
			2016	\$0.60
			2015	\$0.08
			2013	\$1.03
			2012	\$1.27
			2011	\$1.18
			2010	\$0.12
			2008	(\$0.06)
			2005	\$0.42
			2004	\$0.35
			1999	\$0.17
	60-6020-27103	Refund Interest Revenue	2024	(\$0.40)
			Fund Total:	\$2,021.33



District Fund Period Revenue Account Description Year \$2,021.33 **District Total:** 2024 (\$0.40) Totals by Year: 2023 \$1,648.95 2022 \$236.79 2021 \$56.56 2020 \$64.95 2019 \$1.95 2018 \$0.05 2016 \$1.89 2015 \$0.24 2013 \$2.61 2012 \$3.05 2011 \$2.71 2010 \$0.27 2008 (\$0.05)2005 \$0.79 2004 \$0.64

2002

1999

\$0.05



District	Fund	Account	Description	Year	Period Revenue
EUGENE	RURAL	FIRE PROTECTION DISTRICT 1			
(60-6028	B EUGENE RFPD 1			
		60-6028-27101	Revenue	2023	\$1,380.27
				2022	\$186.48
				2021	\$52.70
				2020	\$58.46
				2019	\$1.71
				2018	\$0.04
				2016	\$1.39
				2015	\$0.16
				2013	\$1.54
				2012	\$1.49
				2011	\$0.91
				2010	\$0.09
				2008	\$0.00
				2005	\$0.45
				2004	\$0.24
				2002	\$0.07
				1999	\$0.15
		60-6028-27102	Interest Revenue	2023	\$9.74
				2022	\$12.47
				2021	\$7.32
				2020	\$11.83
				2019	\$0.40
				2018	\$0.01
				2016	\$0.64
				2015	\$0.08
				2013	\$1.01
				2012	\$1.07
				2011	\$0.70
				2010	\$0.07
				2008	(\$0.04)
				2005	\$0.52
				2004	\$0.29
				1999	\$0.22
		60-6028-27103	Refund Interest Revenue	2024	(\$0.40)
				Fund Total:	\$1,732.08



District Fund Period Revenue Account Description Year \$1,732.08 **District Total:** 2024 (\$0.40) Totals by Year: 2023 \$1,390.01 2022 \$198.95 2021 \$60.02 2020 \$70.29 2019 \$2.11 2018 \$0.05 2016 \$2.03 2015 \$0.24 2013 \$2.55 2012 \$2.56 2011 \$1.61 2010 \$0.16 2008 (\$0.04)2005 \$0.97 2004 \$0.53

2002

1999

\$0.07



District	Fund	Account	Description	Year	Period Revenue
GOSHE	N RURAL	FIRE PROTECTION DISTRICT			
	60-6032	2 GOSHEN RFPD			
		60-6032-27101	Revenue	2023	\$1,983.40
				2022	\$265.69
				2021	\$74.18
				2020	\$80.73
				2019	\$3.00
				2018	\$0.07
				2016	\$2.47
				2015	\$0.30
				2014	\$0.01
				2013	\$3.08
				2012	\$3.42
				2011	\$1.78
				2010	\$0.16
				2008	\$0.01
				2005	\$0.60
				2004	\$0.47
				2002	\$0.11
				1999	\$0.21
		60-6032-27102	Interest Revenue	2023	\$14.07
				2022	\$17.74
				2021	\$10.31
				2020	\$16.35
				2019	\$0.73
				2018	\$0.02
				2016	\$1.13
				2015	\$0.15
				2013	\$2.00
				2012	\$2.44
				2011	\$1.37
				2010	\$0.14
				2008	(\$0.07)
				2005	\$0.69
				2004	\$0.57
				1999	\$0.30
		60-6032-27103	Refund Interest Revenue	2024	(\$0.55)
				Fund Total:	\$2,487.08



District Fund Period Revenue Account Description Year \$2,487.08 **District Total:** 2024 (\$0.55) Totals by Year: 2023 \$1,997.47 2022 \$283.43 2021 \$84.49 2020 \$97.08 2019 \$3.73 2018 \$0.09 2016 \$3.60 2015 \$0.45 2014 \$0.01 2013 \$5.08 2012 \$5.86 2011 \$3.15 2010 \$0.30 2008 (\$0.06)

2005

2004

2002

1999

\$1.29

\$1.04

\$0.11



District	Fund	Account	Description	Year	Period Revenue
HAZEL	ELL RUI	RAL FIRE PROTECTION DISTRICT			
	60-6034	4 HAZELDELL RFPD			
		60-6034-27101	Revenue	2023	\$563.12
				2022	\$76.61
				2021	\$22.14
				2020	\$24.00
				2019	\$0.69
				2018	\$0.02
				2016	\$0.56
				2015	\$0.07
				2013	\$0.71
				2012	\$0.80
				2011	\$0.55
				2010	\$0.05
				2008	\$0.00
				2005	\$0.20
				2004	\$0.16
		60-6034-27102	Interest Revenue	2023	\$3.98
				2022	\$5.11
				2021	\$3.10
				2020	\$4.85
				2019	\$0.15
				2018	\$0.01
				2016	\$0.26
				2015	\$0.04
				2013	\$0.45
				2012	\$0.56
				2011	\$0.42
				2010	\$0.05
				2008	(\$0.02)
				2005	\$0.23
				2004	\$0.20
		60-6034-27103	Refund Interest Revenue	2024	(\$0.16)
				Fund Total:	\$708.91



District Fund Period Revenue Account Description Year \$708.91 **District Total:** (\$0.16) 2024 Totals by Year: 2023 \$567.10 2022 \$81.72 2021 \$25.24 2020 \$28.85 2019 \$0.84 2018 \$0.03 2016 \$0.82 2015 \$0.11 2013 \$1.16 2012 \$1.36 2011 \$0.97 2010 \$0.10 2008 (\$0.02)

2005

2004

\$0.43



District	Fund	Account	Description	Year	Period Revenue
JUNCTI	ON CITY	RURAL FIRE PROTECTION DIST			
	60-603	JUNCTION CITY RFPD			
		60-6036-27101	Revenue	2023	\$5,182.47
				2022	\$666.77
				2021	\$190.20
				2020	\$203.07
				2019	\$6.03
				2018	\$0.13
				2016	\$4.69
				2015	\$0.59
				2014	\$0.02
				2013	\$7.22
				2012	\$8.30
				2011	\$3.87
				2010	\$0.37
				2008	\$0.02
				2007	\$0.01
				2005	\$1.57
				2004	\$0.73
				2002	\$0.16
				1999	\$0.18
		60-6036-27102	Interest Revenue	2023	\$36.78
				2022	\$44.56
				2021	\$26.46
				2020	\$41.07
				2019	\$1.47
				2018	\$0.04
				2016	\$2.15
				2015	\$0.30
				2014	\$0.01
				2013	\$4.68
				2012	\$5.91
				2011	\$2.98
				2010	\$0.31
				2008	(\$0.13)
				2007	\$0.01
				2005	\$1.82
				2004	\$0.89
				1999	\$0.27
		60-6036-27103	Refund Interest Revenue	2024	(\$1.40)
				Fund Total:	\$6,444.58



District Fund Period Revenue Account Description Year **District Total:** \$6,444.58 2024 Totals by Year: (\$1.40) 2023 \$5,219.25 2022 \$711.33 2021 \$216.66 2020 \$244.14 2019 \$7.50 2018 \$0.17 2016 \$6.84 2015 \$0.89 2014 \$0.03 2013 \$11.90 2012 \$14.21 2011 \$6.85 2010 \$0.68 2008 (\$0.11)2007 \$0.02 2005 \$3.39

2004

2002

1999

\$1.62

\$0.16



District	Fund	Account	Description	Year	Period Revenue
LAKE C	REEK RI	JRAL FIRE PROTECTION DIST			
	60-6039	LAKE CREEK RFPD			
		60-6039-27101	Revenue	2023	\$436.38
				2022	\$58.37
				2021	\$16.49
				2020	\$17.80
				2019	\$0.52
				2018	\$0.01
				2016	\$0.45
				2015	\$0.05
				2013	\$0.52
				2012	\$0.62
				2011	\$0.40
				2010	\$0.04
				2008	\$0.00
				2005	\$0.15
				2004	\$0.12
				2002	\$0.03
				1999	\$0.04
		60-6039-27102	Interest Revenue	2023	\$3.10
				2022	\$3.90
				2021	\$2.30
				2020	\$3.58
				2019	\$0.11
				2016	\$0.21
				2015	\$0.03
				2013	\$0.34
				2012	\$0.44
				2011	\$0.30
				2010	\$0.04
				2008	(\$0.02)
				2005	\$0.17
				2004	\$0.14
				1999	\$0.08
		60-6039-27103	Refund Interest Revenue	2024	(\$0.12)
				Fund Total:	\$546.59



District Fund Period Revenue Account Description Year \$546.59 **District Total:** 2024 (\$0.12) Totals by Year: 2023 \$439.48 2022 \$62.27 2021 \$18.79 2020 \$21.38 2019 \$0.63 2018 \$0.01 2016 \$0.66 2015 \$0.08 2013 \$0.86 2012 \$1.06 2011 \$0.70 2010 \$0.08 2008 (\$0.02)2005 \$0.32 2004 \$0.26

2002

1999

\$0.03



District	Fund	Account	Description	Year	Period Revenue
LANE FI	RE AUTH	HORITY			
	60-6030				
		60-6030-27101	Revenue	2016	\$9.61
				2015	\$1.18
				2014	\$0.03
				2013	\$11.79
				2012	\$13.07
				2011	\$9.01
				2010	\$0.86
				2008	\$0.04
				2007	\$0.02
				2005	\$3.05
				2004	\$2.37
				2002	\$0.50
				1999	\$0.95
		60-6030-27102	Interest Revenue	2016	\$4.40
				2015	\$0.61
				2014	\$0.02
				2013	\$7.65
				2012	\$9.30
				2011	\$6.92
				2010	\$0.71
				2008	(\$0.30)
				2007	\$0.02
				2005	\$3.52
				2004	\$2.88
				1999	\$1.48
				Fund Total:	\$89.69
	60-6040				
		60-6040-27101	Revenue	2023	\$19,816.47
				2022	\$2,693.41
				2021	\$752.81
				2020	\$700.11
				2019	\$20.75
				2018	\$0.48
				2016	\$7.11
				2015	\$0.86
				2014	\$0.02
				2013	\$8.20
				2012	\$8.97
				2011	\$6.07
				2010	\$0.59
				2008	\$0.02
				2007	\$0.02
				2005	\$2.22
				2004	\$1.73
				2002	\$0.37
				1999	\$0.75
		60-6040-27102	Interest Revenue	2023	\$140.51
				2022	\$179.99
				2021	\$91.51
				2020	\$141.60
				2019	\$5.02





District Fur	d Account	Description	Year	Period Revenue
	60-6040-27102	Interest Revenue	2018	\$0.16
			2016	\$3.26
			2015	\$0.44
			2014	\$0.01
			2013	\$5.31
			2012	\$6.39
			2011	\$4.66
			2010	\$0.50
			2008	(\$0.20)
			2007	\$0.01
			2005	\$2.56
			2004	\$2.10
			1999	\$1.14
	60-6040-27103	Refund Interest Revenue	2024	(\$4.99)
			Fund Total:	\$24,600.94
			District Total:	\$24,690.63
			Totals by Year: 2024	(\$4.99)
			2023	\$19,956.98
			2022	\$2,873.40
			2021	\$844.32
			2020	\$841.71
			2019	\$25.77
			2018	\$0.64
			2016	\$24.38
			2015	\$3.09
			2014	\$0.08
			2013	\$32.95
			2012	\$37.73
			2011	\$26.66
			2010	\$2.66
			2008	(\$0.44)
			2007	\$0.07
			2005	\$11.35
			2003	\$9.08
			2004	\$0.87
			1999	\$4.32



District	Fund	Account	Description	Year	Period Revenue
LORANE	E RURAL	FIRE PROTECTION DISTRICT			
	60-604				
		60-6042-27101	Revenue	2023	\$385.15
				2022	\$51.61
				2021	\$14.61
				2020	\$15.93
				2019	\$0.48
				2018	\$0.01
				2016	\$0.44
				2015	\$0.05
				2013	\$0.56
				2012	\$0.63
				2011	\$0.47
				2010	\$0.04
				2008	\$0.00
				2005	\$0.24
				2004	\$0.19
				2002	\$0.04
				1999	\$0.07
		60-6042-27102	Interest Revenue	2023	\$2.72
				2022	\$3.45
				2021	\$2.02
				2020	\$3.22
				2019	\$0.11
				2016	\$0.21
				2015	\$0.03
				2013	\$0.36
				2012	\$0.45
				2011	\$0.36
				2010	\$0.04
				2008	(\$0.03)
				2005	\$0.28
				2004	\$0.23
				1999	\$0.10
		60-6042-27103	Refund Interest Revenue	2024	(\$0.11)
				Fund Total:	\$483.96



District Fund Period Revenue Account Description Year \$483.96 **District Total:** 2024 (\$0.11) Totals by Year: 2023 \$387.87 2022 \$55.06 2021 \$16.63 2020 \$19.15 2019 \$0.59 2018 \$0.01 2016 \$0.65 2015 \$0.08 2013 \$0.92 2012 \$1.08 2011 \$0.83 2010 \$0.08 2008 (\$0.03)2005 \$0.52 2004 \$0.42

2002

1999

\$0.04



District F	und Account	Description	Year	Period Revenue
LOWELL R	URAL FIRE PROTECTION DISTR	ICT		
6	0-6044 LOWELL RFPD			
	60-6044-27101	Revenue	2023	\$1,931.24
			2022	\$249.28
			2021	\$71.00
			2020	\$73.55
			2019	\$2.17
			2018	\$0.05
			2016	\$1.72
			2015	\$0.21
			2014	\$0.01
			2013	\$2.11
			2012	\$2.43
			2011	\$1.66
			2010	\$0.17
			2008	\$0.01
			2005	\$0.67
			2004	\$0.53
			2002	\$0.12
			1999	\$0.17
	60-6044-27102	Interest Revenue	2023	\$13.70
			2022	\$16.66
			2021	\$9.86
			2020	\$14.88
			2019	\$0.52
			2018	\$0.02
			2016	\$0.80
			2015	\$0.11
			2013	\$1.36
			2012	\$1.73
			2011	\$1.27
			2010	\$0.14
			2008	(\$0.07)
			2005	\$0.77
			2004	\$0.64
			1999	\$0.26
	60-6044-27103	Refund Interest Revenue	2024	(\$0.51)
			Fund Total:	\$2,399.24



District Fund Period Revenue Account Description Year \$2,399.24 **District Total:** 2024 (\$0.51) Totals by Year: 2023 \$1,944.94 2022 \$265.94 2021 \$80.86 2020 \$88.43 2019 \$2.69 2018 \$0.07 \$2.52 2016 2015 \$0.32 2014 \$0.01 2013 \$3.47 2012 \$4.16 2011 \$2.93 2010 \$0.31 2008 (\$0.06)2005 \$1.44

2004

2002

1999

\$1.17

\$0.12



District	Fund	Account	Description	Year	Period Revenue
MAPLE1	TON FIRE	E DEPARTMENT			
	60-606	0 MAPLETON FIRE DISTRICT			
		60-6060-27101	Revenue	2023	\$314.94
				2022	\$42.93
				2021	\$12.09
				2020	\$13.33
				2019	\$0.39
				2018	\$0.01
				2016	\$0.50
				2015	\$0.05
				2013	\$0.60
				2012	\$0.70
				2011	\$0.47
				2010	\$0.05
				2008	\$0.00
				2005	\$0.12
				2004	\$0.09
				2002	\$0.02
				1999	\$0.04
		60-6060-27102	Interest Revenue	2023	\$2.23
				2022	\$2.88
				2021	\$1.68
				2020	\$2.71
				2019	\$0.08
				2016	\$0.23
				2015	\$0.03
				2013	\$0.39
				2012	\$0.50
				2011	\$0.36
				2010	\$0.04
				2008	(\$0.01)
				2005	\$0.14
				2004	\$0.11
				1999	\$0.07
		60-6060-27103	Refund Interest Revenue	2024	(\$0.09)
				Fund Total:	\$397.68



District Fund Period Revenue Account Description Year \$397.68 **District Total:** 2024 (\$0.09) Totals by Year: 2023 \$317.17 2022 \$45.81 2021 \$13.77 2020 \$16.04 2019 \$0.47 2018 \$0.01 2016 \$0.73 2015 \$0.08 2013 \$0.99 2012 \$1.20 2011 \$0.83 2010 \$0.09 2008 (\$0.01)2005 \$0.26 2004 \$0.20

2002

1999

\$0.02



District	Fund	Account	Description	Year	Period Revenue
MCKEN	ZIE RUR	AL FIRE PROTECTION DISTRICT			
	60-6072	MCKENZIE RFPD			
		60-6072-27101	Revenue	2023	\$5,390.32
				2022	\$695.78
				2021	\$198.74
				2020	\$237.59
				2019	\$6.52
				2018	\$0.15
				2016	\$5.35
				2015	\$0.67
				2014	\$0.02
				2013	\$6.63
				2012	\$7.39
				2011	\$5.09
				2010	\$0.48
				2008	\$0.02
				2007	\$0.02
				2005	\$1.98
				2004	\$1.57
				2002	\$0.34
				1999	\$0.45
		60-6072-27102	Interest Revenue	2023	\$38.23
				2022	\$46.50
				2021	\$27.63
				2020	\$48.05
				2019	\$1.58
				2018	\$0.05
				2016	\$2.44
				2015	\$0.34
				2014	\$0.01
				2013	\$4.31
				2012	\$5.26
				2011	\$3.91
				2010	\$0.40
				2008	(\$0.19)
				2007	\$0.01
				2005	\$2.29
				2004	\$1.90
				1999	\$0.69
		60-6072-27103	Refund Interest Revenue	2024	(\$1.60)
				Fund Total:	\$6,740.92
	62-6072				
		62-6072-27101	Revenue	1999	\$0.01
		62-6072-27102	Interest Revenue	1999	\$0.01
				Fund Total:	\$0.02



District Fund Period Revenue Account Description Year \$6,740.94 **District Total:** 2024 Totals by Year: (\$1.60) 2023 \$5,428.55 2022 \$742.28 2021 \$226.37 2020 \$285.64 2019 \$8.10 2018 \$0.20 2016 \$7.79 2015 \$1.01 2014 \$0.03 2013 \$10.94 2012 \$12.65 2011 \$9.00 2010 \$0.88 2008 (\$0.17)2007 \$0.03 2005 \$4.27

2004

2002

1999

\$3.47

\$0.34

\$1.16



District	Fund	Account	Description	Year	Period Revenue
MOHAW	K VALLE	Y RURAL FIRE PROTECTION DIST			
	60-6045	MOHAWK VALLEY RFPD			
		60-6045-27101	Revenue	2023	\$2,832.31
				2022	\$387.56
				2021	\$109.83
				2020	\$119.32
				2019	\$3.54
				2018	\$0.08
				2016	\$2.33
				2015	\$0.29
				2014	\$0.01
				2013	\$2.82
				2012	\$3.14
				2011	\$2.14
				2010	\$0.20
				2008	\$0.01
				2005	\$1.00
				2004	\$0.77
				2002	\$0.17
				1999	\$0.36
		60-6045-27102	Interest Revenue	2023	\$20.06
				2022	\$25.95
				2021	\$15.30
				2020	\$24.14
				2019	\$0.85
				2018	\$0.03
				2016	\$1.07
				2015	\$0.14
				2013	\$1.82
				2012	\$2.24
				2011	\$1.65
				2010	\$0.17
				2008	(\$0.09)
				2007	\$0.01
				2005	\$1.15
				2004	\$0.93
				1999	\$0.55
		60-6045-27103	Refund Interest Revenue	2024	(\$0.81)
				Fund Total:	\$3,561.04



District Fund Period Revenue Account Description Year \$3,561.04 **District Total:** (\$0.81) 2024 Totals by Year: 2023 \$2,852.37 2022 \$413.51 2021 \$125.13 2020 \$143.46 2019 \$4.39 2018 \$0.11 2016 \$3.40 2015 \$0.43 2014 \$0.01 2013 \$4.64 2012 \$5.38 2011 \$3.79

2010

2008

2007

2005

2004

2002

1999

\$0.37

(\$0.08)

\$0.01

\$2.15

\$1.70

\$0.17



District	Fund	Account	Description	Year	Period Revenue
MONRO	E RURAI	L FIRE PROTECTION DISTRICT 5J			
	60-6040	6 MONROE RFPD			
		60-6046-27101	Revenue	2023	\$103.07
				2022	\$14.01
				2021	\$4.02
				2020	\$4.26
				2019	\$0.11
				2016	\$0.11
				2015	\$0.01
				2013	\$0.14
				2012	\$0.16
				2011	\$0.11
				2010	\$0.01
				2008	\$0.00
				2005	\$0.04
				2004	\$0.03
				2002	\$0.01
				1999	\$0.02
		60-6046-27102	Interest Revenue	2023	\$0.71
				2022	\$0.93
				2021	\$0.57
				2020	\$0.85
				2019	\$0.03
				2016	\$0.05
				2015	\$0.01
				2013	\$0.09
				2012	\$0.11
				2011	\$0.08
				2010	\$0.01
				2008	\$0.00
				2005	\$0.05
				2004	\$0.04
				1999	\$0.03
		60-6046-27103	Refund Interest Revenue	2024	(\$0.02)
				Fund Total:	\$129.65



District Fund Period Revenue Account Description Year \$129.65 **District Total:** 2024 (\$0.02) Totals by Year: 2023 \$103.78 2022 \$14.94 2021 \$4.59 2020 \$5.11 2019 \$0.14 2016 \$0.16 2015 \$0.02 2013 \$0.23 2012 \$0.27 2011 \$0.19 2010 \$0.02 2008 \$0.00 2005 \$0.09 2004 \$0.07

2002

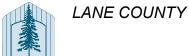
1999

\$0.01



LANE COUNTY

District Fund	Account	Description	Year	Period Revenue
OREGON DEP	T. OF FORESTRY			
55-00	000 OREGON DEPT. OF FORESTRY			
	55-0000-27101	Revenue	2023	\$1,083.15
			2022	\$122.89
			2021	\$38.79
			2020	\$42.11
			2019	\$1.21
			2018	\$0.03
			2016	\$0.84
			2015	\$0.10
			2013	\$1.21
			2012	\$1.36
			2011	\$0.87
			2010	\$0.08
			2008	\$0.00
			2005	\$0.33
			2004	\$0.24
			2002	\$0.05
			1999	\$0.11
	55-0000-27102	Interest Revenue	2023	\$7.69
			2022	\$8.22
			2021	\$5.41
			2020	\$8.53
			2019	\$0.28
			2018	\$0.01
			2016	\$0.38
			2015	\$0.05
			2013	\$0.79
			2012	\$0.97
			2011	\$0.68
			2010	\$0.06
			2008	(\$0.04)
			2005	\$0.38
			2004	\$0.30
			1999	\$0.17
	55-0000-27103	Refund Interest Revenue	2024	(\$0.28)
			Fund Total:	\$1,326.97
55-00		Damana	0000	#4.000.40
	55-0001-27101	Revenue	2023	\$1,032.12
			2022	\$141.11
			2021	\$41.77
			2020	\$49.02
			2019	\$1.50
			2018	\$0.04
			2016	\$0.88
			2015	\$0.11
			2013	\$1.20
			2012	\$1.37
			2011	\$0.94
			2010	\$0.09
			2008	\$0.01
			2005	\$0.32
			2004	\$0.27



District F	und	Account	Description	Year	Period Revenue
		55-0001-27101	Revenue	2002	\$0.0
				1999	\$0.1
		55-0001-27102	Interest Revenue	2023	\$7.3
				2022	\$9.4
				2021	\$5.83
				2020	\$9.9
				2019	\$0.3
				2018	\$0.0
				2016	\$0.4
				2015	\$0.0
				2013	\$0.79
				2012	\$0.9
				2011	\$0.73
				2010	\$0.0
				2008	(\$0.0
				2005	\$0.3
				2003	\$0.3
				2004 1999	\$0.3. \$0.1
		55-0001-27103	Refund Interest Revenue	2024	(\$0.3
		33-0001-27103	return interest revenue		
5.	5-0002	OREGON DEPT. OF FORESTRY		Fund Total:	\$1,307.29
0.	J-0002	55-0002-27101	Revenue	2023	\$1,868.2
				2022	\$234.6
				2021	\$66.3
				2020	\$69.1
				2019	\$2.0
				2018	\$0.0
				2016	\$1.6
				2015	\$0.2
				2014	\$0.0
				2013	\$2.1
				2013	\$2.3
				2012	\$2.5 \$1.6
				2010	\$0.1
				2008	\$0.0
				2005	\$0.6
				2004	\$0.4
				2002	\$0.1
			_	1999	\$0.2
		55-0002-27102	Interest Revenue	2023	\$13.2
				2022	\$15.6
				2021	\$9.2
				2020	\$13.9
				2019	\$0.4
				2018	\$0.0
				2016	\$0.7
				2015	\$0.1
				2013	\$1.4
				2012	\$1.6
				2011	\$1.2
				2010	\$0.1
				2008	(\$0.0





District	Fund	Account	Description	Year	Period Revenue
		55-0002-27102	Interest Revenue	2004	\$0.59
				1999	\$0.36
		55-0002-27103	Refund Interest Revenue	2024	(\$0.48)
				Fund Total:	\$2,309.28
	55-0003	OREGON DEPT. OF FORESTRY			
		55-0003-27101	Revenue	2023	\$1,948.40
				2022	\$269.78
				2021	\$79.56
				2020	\$89.22
				2019	\$2.71
				2018	\$0.06
				2016	\$2.18
				2015	\$0.26
				2014	\$0.01
				2013	\$2.72
				2012	\$3.09
				2011	\$2.14
				2010	\$0.20
				2008	\$0.01
				2005	\$0.70
				2004	\$0.56
				2002	\$0.12
				1999	\$0.26
		55-0003-27102	Interest Revenue	2023	\$13.81
				2022	\$18.04
				2021	\$11.05
				2020	\$18.04
				2019	\$0.65
				2018	\$0.02
				2016	\$1.00
				2015	\$0.13
				2013	\$1.76
				2012	\$2.20
				2011	\$1.64
				2010	\$0.17
				2008	(\$0.10)
				2005	\$0.81
				2004	\$0.68
				1999	\$0.40
		55-0003-27103	Refund Interest Revenue	2024	(\$0.59)
				Fund Total:	\$2,471.69



District Fund Period Revenue Account Description Year \$7,415.23 **District Total:** 2024 Totals by Year: (\$1.67) 2023 \$5,973.97 2022 \$819.83 2021 \$257.99 2020 \$299.92 2019 \$9.27 2018 \$0.22 2016 \$8.14 2015 \$1.01 2014 \$0.02 2013 \$12.08 2012 \$14.04 2011 \$9.86 2010 \$0.95 2008 (\$0.23)2005 \$4.22 2004

\$3.45

\$0.33

\$1.83

2002

1999



District	Fund	Account	Description	Year	Period Revenue
PLEASA	ANT HILL	. RURAL FIRE PROTECTION DIST			
	60-604	8 PLEASANT HILL RFPD			
		60-6048-27101	Revenue	2023	\$1,479.50
				2022	\$197.27
				2021	\$55.41
				2020	\$60.28
				2019	\$1.75
				2018	\$0.04
				2016	\$1.45
				2015	\$0.17
				2013	\$1.79
				2012	\$1.98
				2011	\$1.33
				2010	\$0.12
				2008	\$0.01
				2005	\$0.46
				2004	\$0.36
				2002	\$0.08
				1999	\$0.16
		60-6048-27102	Interest Revenue	2023	\$10.50
				2022	\$13.19
				2021	\$7.71
				2020	\$12.20
				2019	\$0.42
				2018	\$0.01
				2016	\$0.67
				2015	\$0.09
				2013	\$1.17
				2012	\$1.41
				2011	\$1.03
				2010	\$0.10
				2008	(\$0.04)
				2005	\$0.53
				2004	\$0.44
				1999	\$0.24
		60-6048-27103	Refund Interest Revenue	2024	(\$0.41)
				Fund Total:	\$1,851.42



District Fund Period Revenue Account Description Year \$1,851.42 **District Total:** 2024 (\$0.41) Totals by Year: 2023 \$1,490.00 2022 \$210.46 2021 \$63.12 2020 \$72.48 2019 \$2.17 2018 \$0.05 2016 \$2.12 2015 \$0.26 2013 \$2.96 2012 \$3.39 2011 \$2.36 2010 \$0.22 2008 (\$0.03)2005 \$0.99 2004 \$0.80

2002

1999

\$0.08



District	Fund	Account	Description	Year	Period Revenue
SANTA	CLARA R	RURAL FIRE PROTECTION DIST			
	60-6052	SANTA CLARA RFPD			
		60-6052-27101	Revenue	2023	\$3,703.77
				2022	\$503.66
				2021	\$143.71
				2020	\$157.92
				2019	\$4.68
				2018	\$0.11
				2016	\$3.87
				2015	\$0.48
				2014	\$0.01
				2013	\$5.36
				2012	\$5.92
				2011	\$4.05
				2010	\$0.39
				2008	\$0.01
				2005	\$0.97
				2004	\$0.78
				2002	\$0.17
				1999	\$0.36
		60-6052-27102	Interest Revenue	2023	\$26.23
				2022	\$33.65
				2021	\$20.00
				2020	\$31.96
				2019	\$1.13
				2018	\$0.04
				2016	\$1.78
				2015	\$0.25
				2013	\$3.49
				2012	\$4.21
				2011	\$3.12
				2010	\$0.32
				2008	(\$0.08)
				2007	\$0.01
				2005	\$1.12
				2004	\$0.95
				1999	\$0.55
		60-6052-27103	Refund Interest Revenue	2024	(\$1.08)
				Fund Total:	\$4,663.87



District Fund Period Revenue Account Description Year \$4,663.87 **District Total:** 2024 Totals by Year: (\$1.08) 2023 \$3,730.00 2022 \$537.31 2021 \$163.71 2020 \$189.88 2019 \$5.81 2018 \$0.15 2016 \$5.65 2015 \$0.73 2014 \$0.01 2013 \$8.85 2012 \$10.13 2011 \$7.17 2010 \$0.71 2008 (\$0.07)2007 \$0.01 2005 \$2.09

2004

2002

1999

\$1.73

\$0.17



District	Fund	Account	Description	Year	Period Revenue
SIUSLA	W VALLE	Y FIRE & RESCUE			
	60-6056	S SIUSLAW VALLEY FIRE & RESCUE			
		60-6056-27101	Revenue	2023	\$9,645.39
				2022	\$1,297.40
				2021	\$371.05
				2020	\$401.15
				2019	\$11.85
				2018	\$0.20
				2016	\$7.08
				2015	\$0.88
				2014	\$0.02
				2013	\$7.36
				2012	\$7.82
				2011	\$5.34
				2010	\$0.41
				2008	\$0.02
				2007	\$0.01
				2005	\$1.51
				2004	\$1.18
				2002	\$0.25
				1999	\$0.49
		60-6056-27102	Interest Revenue	2023	\$68.41
				2022	\$86.72
				2021	\$51.60
				2020	\$81.13
				2019	\$2.86
				2018	\$0.07
				2016	\$3.24
				2015	\$0.44
				2014	\$0.01
				2013	\$4.77
				2012	\$5.56
				2011	\$4.10
				2010	\$0.34
				2008	(\$0.14)
				2007	\$0.01
				2005	\$1.74
				2004	\$1.43
				1999	\$0.74
		60-6056-27103	Refund Interest Revenue	2024	(\$2.74)
				Fund Total:	\$12,069.70



District Fund Period Revenue Account Description Year \$12,069.70 **District Total:** 2024 (\$2.74) Totals by Year: 2023 \$9,713.80 2022 \$1,384.12 2021 \$422.65 2020 \$482.28 2019 \$14.71 2018 \$0.27 2016 \$10.32 2015 \$1.32 2014 \$0.03 2013 \$12.13 2012 \$13.38 2011 \$9.44 2010 \$0.75 2008 (\$0.12)2007 \$0.02 2005 \$3.25

2004

2002

1999

\$2.61

\$0.25

\$1.23



District	Fund	Account	Description	Year	Period Revenue
SOUTH	LANE C	OUNTY FIRE & RESCUE			
	60-606	5 SOUTH LANE COUNTY	FIRE & RESCUE		
		60-6065-27101	Revenue	2023	\$11,093.27
				2022	\$1,498.47
				2021	\$422.63
				2020	\$541.28
				2019	\$15.91
				2018	\$0.38
				2016	\$13.11
				2015	\$1.33
				2014	\$0.03
				2013	\$13.21
				2012	\$10.38
				2011	\$7.09
				2010	\$0.67
				2008	\$0.03
				2007	\$0.02
				2005	\$2.44
				2004	\$1.88
		60-6065-27102	Interest Revenue	2023	\$78.67
				2022	\$100.14
				2021	\$58.77
				2020	\$109.49
				2019	\$3.84
				2018	\$0.12
				2016	\$6.00
				2015	\$0.68
				2014	\$0.02
				2013	\$8.56
				2012	\$7.39
				2011	\$5.45
				2010	\$0.56
				2008	(\$0.22)
				2007	\$0.02
				2005	\$2.82
				2004	\$2.28
		60-6065-27103	Refund Interest Revenue	2024	(\$3.58)
				Fund Total:	\$14,003.14



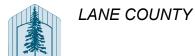
District Fund Period Revenue Account Description Year \$14,003.14 **District Total:** 2024 Totals by Year: (\$3.58)2023 \$11,171.94 2022 \$1,598.61 2021 \$481.40 2020 \$650.77 2019 \$19.75 2018 \$0.50 2016 \$19.11 2015 \$2.01 2014 \$0.05 2013 \$21.77 2012 \$17.77 2011 \$12.54 2010 \$1.23 2008 (\$0.19)2007 \$0.04

2005

2004

\$5.26

\$4.16



District	Fund	Account	Description	Year	Period Revenue
SOUTHE	RN LAN	E COUNTY FIRE PROTECTION DIS			
	60-6064	SOUTHERN LANE COUNTY FIF	RE PROTECTION DISTRICT		
		60-6064-27101	Revenue	2002	\$0.14
				1999	\$0.29
		60-6064-27102	Interest Revenue	1999	\$0.45
				Fund Total:	\$0.88
				District Total:	\$0.88
				Totals by Year: 2002	\$0.14
				1999	\$0.74



District Fund	Account	Description	Year	Period Revenue
SWISSHOME D	EADWOOD RURAL FIRE PRO	TECTION		
60-60	68 SWISSHOME DEADWOO	DD RFPD		
	60-6068-27101	Revenue	2023	\$272.87
			2022	\$37.20
			2021	\$10.45
			2020	\$11.41
			2019	\$0.33
			2018	\$0.01
			2016	\$0.22
			2015	\$0.03
			2013	\$0.27
			2012	\$0.32
			2011	\$0.21
			2010	\$0.02
			2008	\$0.00
			2005	\$0.08
			2004	\$0.07
			2002	\$0.01
			1999	\$0.02
	60-6068-27102	Interest Revenue	2023	\$1.92
			2022	\$2.50
			2021	\$1.44
			2020	\$2.32
			2019	\$0.07
			2016	\$0.09
			2015	\$0.01
			2013	\$0.18
			2012	\$0.23
			2011	\$0.16
			2010	\$0.01
			2008	(\$0.01
			2005	\$0.10
			2004	\$0.08
			1999	\$0.04
	60-6068-27103	Refund Interest Revenue	2024	(\$0.08)
			Fund Total:	\$342.58



District Fund Period Revenue Account Description Year \$342.58 **District Total:** 2024 (\$0.08) Totals by Year: 2023 \$274.79 2022 \$39.70 2021 \$11.89 2020 \$13.73 2019 \$0.40 2018 \$0.01 2016 \$0.31 2015 \$0.04 2013 \$0.45 2012 \$0.55 2011 \$0.37 2010 \$0.03 2008 (\$0.01)2005 \$0.18 2004 \$0.15

2002

1999

\$0.01



District	Fund	Account	Description	Year	Period Revenue
UPPER	MCKENZ	LIE RURAL FIRE PROTECTION DIS			
	60-607	UPPER MCKENZIE RFPD			
		60-6075-27101	Revenue	2023	\$804.50
				2022	\$102.76
				2021	\$28.77
				2020	\$36.73
				2019	\$1.05
				2018	\$0.02
				2016	\$0.88
				2015	\$0.11
				2013	\$1.12
				2012	\$0.88
				2011	\$0.59
				2010	\$0.05
				2008	\$0.00
				2005	\$0.17
				2004	\$0.14
				2002	\$0.03
				1999	\$0.05
		60-6075-27102	Interest Revenue	2023	\$5.70
				2022	\$6.86
				2021	\$4.01
				2020	\$7.44
				2019	\$0.25
				2018	\$0.01
				2016	\$0.41
				2015	\$0.05
				2013	\$0.73
				2012	\$0.62
				2011	\$0.46
				2010	\$0.04
				2008	(\$0.01)
				2005	\$0.20
				2004	\$0.16
				1999	\$0.09
		60-6075-27103	Refund Interest Revenue	2024	(\$0.24)
				Fund Total:	\$1,004.63



District Fund Period Revenue Account Description Year \$1,004.63 **District Total:** 2024 (\$0.24) Totals by Year: 2023 \$810.20 2022 \$109.62 2021 \$32.78 2020 \$44.17 2019 \$1.30 2018 \$0.03 2016 \$1.29 2015 \$0.16 2013 \$1.85 2012 \$1.50 2011 \$1.05 2010 \$0.09 2008 (\$0.01)2005 \$0.37 2004 \$0.30

2002

1999

\$0.03



District	Fund	Account	Description	Year	Period Revenue
WILLAK	ENZIE R	URAL FIRE PROTECTION DIST			
	60-6080	WILLAKENZIE RFPD			
		60-6080-27101	Revenue	2023	\$2,045.68
				2022	\$271.80
				2021	\$76.57
				2020	\$86.21
				2019	\$2.55
				2018	\$0.06
				2016	\$2.09
				2015	\$0.26
				2014	\$0.01
				2013	\$2.79
				2012	\$3.12
				2011	\$2.13
				2010	\$0.20
				2008	\$0.01
				2005	\$0.80
				2004	\$0.65
				2002	\$0.13
				1999	\$0.18
		60-6080-27102	Interest Revenue	2023	\$14.48
				2022	\$18.16
				2021	\$10.64
				2020	\$17.44
				2019	\$0.62
				2018	\$0.02
				2016	\$0.97
				2015	\$0.13
				2013	\$1.81
				2012	\$2.23
				2011	\$1.64
				2010	\$0.17
				2008	(\$0.07)
				2007	\$0.01
				2005	\$0.92
				2004	\$0.79
				1999	\$0.28
		60-6080-27103	Refund Interest Revenue	2024	(\$0.59)
				Fund Total:	\$2,564.89



District Fund Account Description Year **Period Revenue District Total:** \$2,564.89 2024 Totals by Year: (\$0.59)2023 \$2,060.16 2022 \$289.96 2021 \$87.21 2020 \$103.65 2019 \$3.17 2018 \$0.08 2016 \$3.06 2015 \$0.39 2014 \$0.01 2013 \$4.60 2012 \$5.35 2011 \$3.77 2010 \$0.37 2008 (\$0.06)2007 \$0.01 2005 \$1.72

2004

2002

1999

\$1.44

\$0.13



District	Fund	Account	Description	Year	Period Revenue
ZUMWA	LT RURA	AL FIRE PROTECTION DISTRICT			
	60-6084	4 ZUMWALT RFPD			
		60-6084-27101	Revenue	2023	\$1,114.30
				2022	\$151.52
				2021	\$43.96
				2020	\$47.10
				2019	\$1.40
				2018	\$0.03
				2016	\$1.20
				2015	\$0.13
				2013	\$1.39
				2012	\$1.53
				2011	\$1.04
				2010	\$0.10
				2008	\$0.00
				2005	\$0.40
				2004	\$0.32
				2002	\$0.07
				1999	\$0.11
		60-6084-27102	Interest Revenue	2023	\$7.88
				2022	\$10.10
				2021	\$6.10
				2020	\$9.53
				2019	\$0.32
				2018	\$0.01
				2016	\$0.54
				2015	\$0.07
				2013	\$0.91
				2012	\$1.09
				2011	\$0.80
				2010	\$0.09
				2008	(\$0.04)
				2005	\$0.47
				2004	\$0.39
				1999	\$0.16
		60-6084-27103	Refund Interest Revenue	2024	(\$0.32)
				Fund Total:	\$1,402.70



District Fund Period Revenue Account Description Year \$1,402.70 **District Total:** 2024 (\$0.32) Totals by Year: 2023 \$1,122.18 2022 \$161.62 2021 \$50.06 2020 \$56.63 2019 \$1.72 2018 \$0.04 2016 \$1.74 2015 \$0.20 2013 \$2.30 2012 \$2.62 2011 \$1.84 2010 \$0.19 2008 (\$0.04)2005 \$0.87 2004 \$0.71

2002

1999

\$0.07



District	Fund	Account	Description	Year	Period Revenue
FERN R	IDGE LIE	BRARY DISTRICT			
	69-692	FERN RIDGE LIBRARY DISTRICT			
		69-6925-27101	Revenue	2023	\$2,547.35
				2022	\$342.30
				2021	\$96.36
				2020	\$103.79
				2019	\$3.06
				2018	\$0.07
				2016	\$2.11
				2015	\$0.26
				2014	\$0.01
				2013	\$2.43
				2012	\$2.77
				2011	\$1.95
				2010	\$0.19
				2008	\$0.01
				2005	\$0.67
				2004	\$0.31
				2002	\$0.09
				1999	\$0.18
		69-6925-27102	Interest Revenue	2023	\$18.04
				2022	\$22.88
				2021	\$13.40
				2020	\$20.99
				2019	\$0.74
				2018	\$0.02
				2016	\$0.98
				2015	\$0.13
				2013	\$1.58
				2012	\$1.97
				2011	\$1.51
				2010	\$0.16
				2008	(\$0.07)
				2005	\$0.77
				2004	\$0.37
				1999	\$0.27
		69-6925-27103	Refund Interest Revenue	2024	(\$0.71)
				Fund Total:	\$3,186.94



District Fund Period Revenue Account Description Year \$3,186.94 **District Total:** (\$0.71) 2024 Totals by Year: 2023 \$2,565.39 2022 \$365.18 2021 \$109.76 2020 \$124.78 2019 \$3.80 2018 \$0.09 2016 \$3.09 2015 \$0.39 2014 \$0.01 2013 \$4.01 2012 \$4.74 2011 \$3.46 2010 \$0.35 2008 (\$0.06)2005 \$1.44

2004

2002

1999

\$0.68

\$0.09





District	Fund	Account	Description		Year	Period Revenue
LANE LI	BRARY [DISTRICT				_
	69-6950					
		69-6950-27101	Revenue		2023	\$1,533.27
					2022	\$207.65
					2021	\$58.84
					2020	\$64.16
					2019	\$1.89
					2018	\$0.04
					2016	\$1.51
					2015	\$0.18
					2013	\$1.89
					2012	\$2.08
					2011	\$1.40
					2010	\$0.14
					2008	\$0.01
					2005	\$0.46
		69-6950-27102	Interest Revenue		2023	\$10.87
					2022	\$13.88
					2021	\$8.17
					2020	\$12.98
					2019	\$0.45
					2018	\$0.01
					2016	\$0.70
					2015	\$0.09
					2013	\$1.21
					2012	\$1.48
					2011	\$1.07
					2010	\$0.11
					2008	(\$0.05)
		00 0000 07400	Defined Interest Devenue		2005	\$0.53
		69-6950-27103	Refund Interest Revenue		2024	(\$0.44)
				Fund	l Total:	\$1,924.58
				District	t Total:	\$1,924.58
				Totals by Year:	2024	(\$0.44)
					2023	\$1,544.14
					2022	\$221.53
					2021	\$67.01
					2020	\$77.14
					2019	\$2.34
					2018	\$0.05
					2016	\$2.21
					2015	\$0.27
					2013	\$3.10
					2012	\$3.56
					2011	\$2.47
					2010	\$0.25
					2008	(\$0.04)
					2005	\$0.99
					2003	φυ.σ9



District	Fund	Account	Description	Year	Period Revenue
SIUSLA	W PUBLI	C LIBRARY DISTRICT			
	69-6975	S SIUSLAW PUBLIC LIBRARY DIST	RICT		
		69-6975-27101	Revenue	2023	\$3,566.97
				2022	\$483.19
				2021	\$137.35
				2020	\$148.61
				2019	\$4.40
				2018	\$0.10
				2016	\$3.56
				2015	\$0.44
				2014	\$0.01
				2013	\$4.53
				2012	\$5.08
				2011	\$3.49
				2010	\$0.33
				2008	\$0.02
				2007	\$0.01
				2005	\$1.39
				2004	\$1.10
				2002	\$0.23
				1999	\$0.48
		69-6975-27102	Interest Revenue	2023	\$25.31
				2022	\$32.26
				2021	\$19.13
				2020	\$30.06
				2019	\$1.06
				2018	\$0.03
				2016	\$1.62
				2015	\$0.23
				2014	\$0.01
				2013	\$2.93
				2012	\$3.61
				2011	\$2.68
				2010	\$0.28
				2008	(\$0.13)
				2007	\$0.01
				2005	\$1.61
				2004	\$1.33
				1999	\$0.72
		69-6975-27103	Refund Interest Revenue	2024	(\$1.02)
				Fund Total:	\$4,483.02



District Fund Period Revenue Account Description Year \$4,483.02 **District Total:** 2024 Totals by Year: (\$1.02) 2023 \$3,592.28 2022 \$515.45 2021 \$156.48 2020 \$178.67 2019 \$5.46 2018 \$0.13 2016 \$5.18 2015 \$0.67 2014 \$0.02 2013 \$7.46 2012 \$8.69 2011 \$6.17 2010 \$0.61 2008 (\$0.11)2007 \$0.02 2005 \$3.00

2004

2002

1999

\$2.43

\$0.23

\$1.20



District	Fund	Account	Description	Year	Period Revenue
RIVER F	ROAD PA	RK & RECREATION DISTR	RICT		
	70-7010	RIVER ROAD PARK &	RECREATION DISTRICT		
		70-7010-27101	Revenue	2023	\$6,724.98
				2022	\$917.29
				2021	\$262.18
				2020	\$287.69
				2019	\$8.53
				2018	\$0.20
				2016	\$7.03
				2015	\$0.86
				2014	\$0.02
				2013	\$9.78
				2012	\$10.89
				2011	\$7.37
				2010	\$0.72
				2008	\$0.03
				2007	\$0.02
				2005	\$2.52
				2004	\$2.07
				2002	\$0.45
				1999	\$0.97
		70-7010-27102	Interest Revenue	2023	\$47.70
				2022	\$61.28
				2021	\$36.44
				2020	\$58.19
				2019	\$2.06
				2018	\$0.06
				2016	\$3.22
				2015	\$0.44
				2014	\$0.01
				2013	\$6.34
				2012	\$7.75
				2011	\$5.67
				2010	\$0.59
				2008	(\$0.21)
				2007	\$0.02
				2005	\$2.91
				2004	\$2.52
				1999	\$1.49
		70-7010-27103	Refund Interest Revenue	2024	(\$1.95)
				Fund Total:	\$8,478.13



District Fund Period Revenue Account Description Year \$8,478.13 **District Total:** 2024 Totals by Year: (\$1.95) 2023 \$6,772.68 2022 \$978.57 2021 \$298.62 2020 \$345.88 2019 \$10.59 2018 \$0.26 2016 \$10.25 2015 \$1.30 2014 \$0.03 2013 \$16.12 2012 \$18.64 2011 \$13.04 2010 \$1.31 2008 (\$0.18)2007 \$0.04 2005 \$5.43

2004

2002

1999

\$4.59

\$0.45

\$2.46



District Fund	Account	Description	Year	Period Revenue
WILLAMALANE	PARK & RECREATION DIST	TRICT		
70-702	0 WILLAMALANE PARK	& RECREATION DISTRICT		
	70-7020-27101	Revenue	2023	\$38,767.01
			2022	\$5,314.55
			2021	\$1,507.40
			2020	\$1,661.48
			2019	\$50.30
			2018	\$1.18
			2016	\$42.17
			2015	\$5.20
			2014	\$0.14
			2013	\$55.62
			2012	\$51.41
			2011	\$34.84
			2010	\$3.31
			2008	\$0.15
			2007	\$0.08
			2005	\$13.93
			2004	\$10.94
			2002	\$2.41
			1999	\$4.71
	70-7020-27102	Interest Revenue	2023	\$274.89
			2022	\$355.16
			2021	\$209.60
			2020	\$336.07
			2019	\$12.17
			2018	\$0.38
			2016	\$19.32
			2015	\$2.64
			2014	\$0.08
			2013	\$36.06
			2012	\$36.59
			2011	\$26.77
			2010	\$2.74
			2008	(\$1.23)
			2007	\$0.09
			2005	\$16.07
			2004	\$13.28
			1999	\$7.23
	70-7020-27103	Refund Interest Revenue	2024	(\$11.30)
			Fund Total:	\$48,863.44



 District
 Fund
 Account
 Description
 Year
 Period Revenue

 District Total:
 \$48,863.44

 Totals by Year:
 2024 (\$11.30)

 2023 \$39,041.90

2022

2021

2020

2019

2018

2016

2015

2014

2013

2012

2011

2010

2008

2007

2005

2004

2002

1999

\$5,669.71

\$1,717.00

\$1,997.55

\$62.47

\$1.56

\$61.49

\$7.84

\$0.22

\$91.68

\$88.00

\$61.61

\$6.05

(\$1.08)

\$0.17

\$30.00

\$24.22

\$2.41

\$11.94

Run: 4/3/2024 10:51:40 AM	ASC0150 [Ascend Prod Rpt]	Page 2



District	Fund	Account	Description		Year	Period Revenue
ALSEA S	SCHOOL	DISTRICT 7J				_
	45-4114	ALSEA SCHOOL DISTRICT 7J				
		45-4114-27101	Revenue		2023	\$44.44
					2022	\$5.87
					2021	\$1.77
					2020	\$1.44
					2019	\$0.04
					2016	\$0.03
					2013	\$0.04
					2012	\$0.05
					2011	\$0.03
					2008	\$0.00
					2005	\$0.02
					2004	\$0.01
		45-4114-27102	Interest Revenue		2023	\$0.50
					2022	\$0.65
					2021	\$0.41
					2020	\$0.44
					2019	\$0.01
					2016	\$0.02
					2013	\$0.04
					2012	\$0.06
					2011	\$0.05
					2008	\$0.00
					2005	\$0.04
					2004	\$0.02
		45 4444 07400	B (11 / 15		1999	\$0.01
		45-4114-27103	Refund Interest Revenue		2024	(\$0.01)
				Fund	Total:	\$55.98
				District	Total:	\$55.98
				Totals by Year:	2024	(\$0.01)
				-	2023	\$44.94
					2022	\$6.52
					2021	\$2.18
					2020	\$1.88
					2019	\$0.05
					2016	\$0.05
					2013	\$0.08
					2012	\$0.11
					2012	\$0.08
					2008	\$0.00
					2005	\$0.06
					2003	\$0.03
					1999	\$0.03 \$0.01
					1999	\$0.07



District	Fund	Account	Description	Year	Period Revenue
BETHEL:	SCHOOL	DISTRICT 52			
	45-4052	BETHEL SCHOOL DISTRIC	Т 52		
		45-4052-27101	Revenue	2023	\$57,986.99
				2022	\$7,899.48
				2021	\$2,221.95
				2020	\$2,430.96
				2019	\$72.01
				2018	\$1.66
				2016	\$55.92
				2015	\$9.26
				2014	\$0.24
				2013	\$91.02
				2012	\$103.05
				2011	\$69.88
				2010	\$6.79
				2008	\$0.34
				2007	\$0.18
				2005	\$27.54
				2004	\$22.12
				2002	\$4.83
				1999	\$9.78
		45-4052-27102	Interest Revenue	2023	\$668.94
				2022	\$847.98
				2021	\$492.17
				2020	\$790.52
				2019	\$28.23
				2018	\$0.88
				2016	\$41.68
				2015	\$7.65
				2014	\$0.22
				2013	\$96.04
				2012	\$119.32
				2011	\$87.39
				2010	\$9.16
				2008	(\$2.48)
				2007	\$0.30
				2005	\$51.70
				2004	\$43.68
				1999	\$24.42
		45-4052-27103	Refund Interest Revenue	2024	(\$16.59)
				Fund Total:	\$74,305.21
	47-4521	BETHEL SCHOOL DISTRIC	T 52 BOND		
		47-4521-27101	Revenue	2023	\$19,809.71
				2022	\$2,708.45
				2021	\$791.93
				2020	\$891.16
				2019	\$22.50
				2018	\$0.51
				2016	\$18.06
		47-4521-27102	Interest Revenue	2023	\$228.54
				2022	\$290.74
				2021	\$175.43
				2020	\$289.79





Fund Revenue Distribution For Period

From 03-01-2024 To 03-31-2024

OREGON	7		F10111 03-01-2024 10 03-31-2024			
District	Fund	Account	Description		Year	Period Revenue
		47-4521-27102	Interest Revenue		2019	\$8.82
					2018	\$0.27
					2016	\$13.46
		47-4521-27103	Refund Interest Revenue		2024	(\$6.00)
				Fund	d Total:	\$25,243.37
				Distric	t Total:	\$99,548.58
				Totals by Year:	2024	(\$22.59)
					2023	\$78,694.18
					2022	\$11,746.65
					2021	\$3,681.48
					2020	\$4,402.43
					2019	\$131.56
					2018	\$3.32
					2016	\$129.12
					2015	\$16.91
					2014	\$0.46
					2013	\$187.06
					2012	\$222.37
					2011	\$157.27
					2010	\$15.95
					2008	(\$2.14)
					2007	\$0.48
					2005	\$79.24
					2004	\$65.80
					2002	\$4.83

\$34.20

1999



District	Fund	Account	Description	Year	Period Revenue
BLACHI	Y SCHO	OL DISTRICT 90			
	45-4090	BLACHLY SCHOOL DISTRICT			
		45-4090-27101	Revenue	2023	\$1,129.00
				2022	\$152.93
				2021	\$43.07
				2020	\$45.73
				2019	\$1.36
				2018	\$0.03
				2016	\$1.09
				2015	\$0.13
				2013	\$1.31
				2012	\$1.53
				2011	\$1.01
				2010	\$0.10
				2008	\$0.00
				2005	\$0.38
				2004	\$0.30
				2002	\$0.06
				1999	\$0.11
		45-4090-27102	Interest Revenue	2023	\$13.02
				2022	\$16.41
				2021	\$9.52
				2020	\$14.85
				2019	\$0.52
				2018	\$0.02
				2016	\$0.81
				2015	\$0.11
				2013	\$1.39
				2012	\$1.77
				2011	\$1.27
				2010	\$0.14
				2008	(\$0.03)
				2005	\$0.72
				2004	\$0.59
				1999	\$0.29
		45-4090-27103	Refund Interest Revenue	2024	(\$0.31)
				Fund Total:	\$1,439.23



District Fund Period Revenue Account Description Year \$1,439.23 **District Total:** (\$0.31) 2024 Totals by Year: 2023 \$1,142.02 2022 \$169.34 2021 \$52.59 2020 \$60.58 2019 \$1.88 2018 \$0.05 2016 \$1.90 2015 \$0.24 2013 \$2.70 2012 \$3.30 2011 \$2.28 2010 \$0.24 2008 (\$0.03)2005 \$1.10 2004 \$0.89

2002

1999

\$0.06



District	Fund	Account	Description	Year	Period Revenue
CRESW	ELL SCH	OOL DISTRICT 40			
	45-4040	CRESWELL SCHOOL DISTRICT 40			
		45-4040-27101	Revenue	2023	\$17,096.99
				2022	\$2,320.31
				2021	\$647.75
				2020	\$709.76
				2019	\$21.78
			2018	\$0.52	
				2016	\$20.27
				2015	\$2.51
				2014	\$0.07
				2013	\$25.54
				2012	\$28.75
				2011	\$19.69
				2010	\$1.89
				2008	\$0.08
				2007	\$0.05
				2005	\$5.53
				2004	\$4.81
				2002	\$0.95
				1999	\$1.19
		45-4040-27102	Interest Revenue	2023	\$197.23
				2022	\$249.05
				2021	\$143.50
				2020	\$230.81
				2019	\$8.53
				2018	\$0.27
				2016	\$15.11
				2015	\$2.08
				2014	\$0.06
				2013	\$26.95
				2012	\$33.27
				2011	\$24.63
				2010	\$2.54
				2008	(\$0.62)
				2007	\$0.08
				2005	\$10.38
				2004	\$9.50
				1999	\$2.97
		45-4040-27103	Refund Interest Revenue	2024	(\$4.86)
				Fund Total:	\$21,859.92



District Fund Period Revenue Account Description Year \$21,859.92 **District Total:** 2024 Totals by Year: (\$4.86) 2023 \$17,294.22 2022 \$2,569.36 2021 \$791.25 2020 \$940.57 2019 \$30.31 2018 \$0.79 2016 \$35.38 2015 \$4.59 2014 \$0.13 2013 \$52.49 2012 \$62.02 2011 \$44.32 2010 \$4.43 2008 (\$0.54)2007 \$0.13 2005 \$15.91

2004

2002

1999

\$14.31

\$0.95

\$4.16



	Fund	Account	Description	Year	Period Revenue
CROW-AF	PPLEG/	ATE-LORANE SCHOOL DIS	TRICT 66		
	45-4066	CROW-APPLEGATE-LO	RANE SCHOOL DISTRICT 66		
		45-4066-27101	Revenue	2023	\$6,494.52
				2022	\$886.56
				2021	\$247.26
				2020	\$263.24
				2019	\$7.61
				2018	\$0.17
				2016	\$5.04
				2015	\$0.61
				2014	\$0.02
				2013	\$5.88
				2012	\$6.52
				2011	\$4.91
				2010	\$0.48
				2008	\$0.02
				2007	\$0.02
				2005	\$1.80
				2004	\$1.41
				2002	\$0.37
				1999	\$0.66
		45-4066-27102	Interest Revenue	2023	\$74.92
				2022	\$95.18
				2021	\$54.77
				2020	\$85.58
				2019	\$2.97
				2018	\$0.09
				2016	\$3.75
				2015	\$0.50
				2014	\$0.01
				2013	\$6.20
				2012	\$7.56
				2011	\$6.14
				2010	\$0.66
				2008	(\$0.17)
				2007	\$0.02
				2005	\$3.38
				2004	\$2.78
				1999	\$1.67
		45-4066-27103	Refund Interest Revenue	2024	(\$1.81)
				Fund Total:	\$8,271.30



District Fund Period Revenue Account Description Year \$8,271.30 **District Total:** 2024 (\$1.81) Totals by Year: 2023 \$6,569.44 2022 \$981.74 2021 \$302.03 2020 \$348.82 2019 \$10.58 2018 \$0.26 2016 \$8.79 2015 \$1.11 2014 \$0.03 2013 \$12.08 2012 \$14.08 2011 \$11.05 2010 \$1.14 2008 (\$0.15)2007 \$0.04 2005 \$5.18

2004

2002

1999

\$4.19

\$0.37

\$2.33



District	Fund	Account	Description	Year	Period Revenue
EUGENI	E SCHOO	OL DISTRICT 4J			
	45-4004	4 EUGENE SCHOOL DISTRICT 4J			
		45-4004-27101	Revenue	2023	\$456,069.19
				2022	\$61,865.55
				2021	\$15,852.64
				2020	\$18,631.59
				2019	\$547.59
				2018	\$11.61
				2016	\$392.06
				2015	\$48.24
				2014	\$1.22
				2013	\$463.24
				2012	\$482.42
				2011	\$346.23
				2010	\$34.27
				2008	\$1.58
				2007	\$0.88
				2005	\$132.65
				2004	\$96.20
				2002	\$20.88
				1999	\$34.69
		45-4004-27102	Interest Revenue	2023	\$5,261.23
				2022	\$6,640.98
				2021	\$3,511.42
				2020	\$6,058.78
				2019	\$214.62
				2018	\$6.13
				2016	\$292.19
				2015	\$39.81
				2014	\$1.15
				2013	\$488.70
				2012	\$558.50
				2011	\$432.97
				2010	\$46.20
				2008	(\$11.68)
				2007	\$1.48
				2005	\$249.01
				2004	\$189.92
				1999	\$86.58
		45-4004-27103	Refund Interest Revenue	2024	(\$127.97)
				Fund Total:	\$578,972.75



District Fund Period Revenue Account Description Year \$578,972.75 **District Total:** 2024 (\$127.97) Totals by Year: 2023 \$461,330.42 2022 \$68,506.53 2021 \$19,364.06 2020 \$24,690.37 2019 \$762.21 2018 \$17.74 2016 \$684.25 2015 \$88.05 2014 \$2.37 2013 \$951.94 2012 \$1,040.92 2011 \$779.20 2010 \$80.47 2008 (\$10.10) 2007 \$2.36

2005

2004

2002

1999

\$381.66

\$286.12

\$20.88

\$121.27



District	Fund	Account	Description	Year	Period Revenue
FERN R	IDGE SC	HOOL DISTRICT 28J			
	45-4028	FERN RIDGE SCHOOL DISTRICT 28J			
		45-4028-27101	Revenue	2023	\$23,936.53
				2022	\$3,229.93
				2021	\$859.45
				2020	\$950.34
				2019	\$28.69
				2018	\$0.66
				2016	\$22.78
				2015	\$2.83
				2014	\$0.07
				2013	\$28.19
				2012	\$31.00
				2011	\$21.50
				2010	\$2.05
				2008	\$0.09
				2007	\$0.05
				2005	\$7.49
				2004	\$5.93
				2002	\$1.22
				1999	\$2.38
		45-4028-27102	Interest Revenue	2023	\$276.11
				2022	\$346.70
				2021	\$190.38
				2020	\$309.02
				2019	\$11.25
				2018	\$0.35
				2016	\$16.97
				2015	\$2.34
				2014	\$0.07
				2013	\$29.74
				2012	\$35.88
				2011	\$26.88
				2010	\$2.77
				2008	(\$0.65)
				2007	\$0.08
				2005	\$14.06
				2004	\$11.71
				1999	\$5.95
		45-4028-27103	Refund Interest Revenue	2024	(\$6.56)
				Fund Total:	\$30,404.23



District Fund Period Revenue Account Description Year **District Total:** \$30,404.23 2024 Totals by Year: (\$6.56) 2023 \$24,212.64 2022 \$3,576.63 2021 \$1,049.83 2020 \$1,259.36 2019 \$39.94 2018 \$1.01 2016 \$39.75 2015 \$5.17 2014 \$0.14 2013 \$57.93 2012 \$66.88 2011 \$48.38 2010 \$4.82 2008 (\$0.56)2007 \$0.13

2005

2004

2002

1999

\$21.55

\$17.64

\$1.22

\$8.33



District	Fund	Account	Description	Year	Period Revenue
HARRIS		CHOOL DISTRICT 7			
	45-4055	HARRISBURG SCHOOL DISTRICT/W			
		45-4055-27101	Revenue	1999	\$0.01
		45-4055-27102	Interest Revenue	1999	\$0.02
	45-4155	T. HADDIODUDO COLLOCI DIOTDIOT		Fund Total:	\$0.03
	45-4155		Davissor	2022	ф000 04
		45-4155-27101	Revenue	2023	\$630.81
				2022	\$86.96
				2021	\$24.81
				2020	\$27.01
				2019	\$0.79
				2018	\$0.02
				2016	\$0.81
				2015	\$0.09
				2013	\$0.99
				2012	\$1.17
				2011	\$0.78
				2010	\$0.07
				2008	\$0.00
				2005	\$0.28
				2004	\$0.25
				2002	\$0.05
		45 4455 07400		1999	\$0.08
		45-4155-27102	Interest Revenue	2023	\$7.29
				2022	\$9.34
				2021	\$5.49
				2020	\$8.78
				2019	\$0.31
				2018	\$0.01
				2016	\$0.61
				2015	\$0.08
				2013	\$1.05
				2012	\$1.36
				2011	\$0.98
				2010	\$0.10
				2008	(\$0.03)
				2005	\$0.53
				2004	\$0.48
		45 4455 07400	Defend by tened December	1999	\$0.19
		45-4155-27103	Refund Interest Revenue	2024	(\$0.18)
	A7-A111	HARRISBURG SCHOOL DISTRICT		Fund Total:	\$811.36
		47-4111-27101	Revenue	2023	\$200.82
		71-7111-21101	i (Gveriue		
				2022	\$28.44
				2021	\$8.42
				2020	\$9.28
				2019	\$0.30
		47-4111-27102	Interest Revenue	2023	\$2.32
				2022	\$3.04
				2021	\$1.87
				2020	\$3.01
				2019	\$0.11





District	Fund	Account	Description	Year	Period Revenue
		47-4111-27103	Refund Interest Revenue	2024	(\$0.06)
				Fund Total:	\$257.55
				District Total:	\$1,068.94
				Totals by Year: 2024	(\$0.24)
				2023	\$841.24
				2022	\$127.78
				2021	\$40.59
				2020	\$48.08
				2019	\$1.51
				2018	\$0.03
				2016	\$1.42
				2015	\$0.17
				2013	\$2.04
				2012	\$2.53
				2011	\$1.76
				2010	\$0.17
				2008	(\$0.03)
				2005	\$0.81
				2004	\$0.73
				2002	\$0.05

\$0.30

1999



Fund Revenue Distribution For Period

District	Fund	Account	Description	Year	Period Revenue
JUNCTIO	ON CITY	SCHOOL DISTRICT 69			
	45-4069	JUNCTION CITY SCHOOL DISTRICT	69		
		45-4069-27101	Revenue	2023	\$26,555.39
				2022	\$3,374.96
				2021	\$988.13
				2020	\$1,055.69
				2019	\$31.39
				2018	\$0.72
				2016	\$24.95
				2015	\$2.28
				2014	\$0.06
				2013	\$21.87
				2012	\$24.32
				2011	\$16.66
				2010	\$1.62
				2008	\$0.07
				2007	\$0.04
				2005	\$5.80
				2004	\$4.54
				2002	\$1.28
			Interest Revenue	1999	\$2.53
		45-4069-27102		2023	\$306.38
				2022	\$362.30
				2021	\$218.89
				2020	\$343.29
				2019	\$12.31
				2018	\$0.38
				2016	\$18.59
				2015	\$1.88
				2014	\$0.05
				2013	\$23.08
				2012	\$28.16
				2011	\$20.83
				2010	\$2.17
				2008	(\$0.53)
				2007	\$0.06
				2005	\$10.89
				2004	\$8.96
				1999	\$6.32
		45-4069-27103	Refund Interest Revenue	2024	(\$7.22)
				Fund Total:	\$33,469.09

From 03-01-2024 To 03-31-2024



District Fund Period Revenue Account Description Year \$33,469.09 **District Total:** 2024 (\$7.22) Totals by Year: 2023 \$26,861.77 2022 \$3,737.26 2021 \$1,207.02 2020 \$1,398.98 2019 \$43.70 2018 \$1.10 2016 \$43.54 2015 \$4.16 2014 \$0.11 2013 \$44.95

2012

2011

2010

2008

2007

2005

2004

2002

1999

\$52.48

\$37.49

\$3.79

(\$0.46)

\$0.10

\$16.69

\$13.50

\$1.28

\$8.85



District	Fund	Account	Description	Year	Period Revenue
LANE C	OMMUNI	TY COLLEGE			
	48-4180	LANE COMMUNITY COLLEGE			
		48-4180-27101	Revenue	2023	\$113,314.40
				2022	\$15,320.32
				2021	\$4,356.00
				2020	\$4,771.42
				2019	\$122.81
				2018	\$2.85
				2016	\$98.64
				2015	\$11.91
				2014	\$0.32
				2013	\$124.03
				2012	\$138.50
				2011	\$96.35
				2010	\$9.07
				2008	\$0.40
				2007	\$0.22
				2005	\$34.35
				2004	\$27.12
				2002	\$5.75
				1999	\$11.07
		48-4180-27102	Interest Revenue	2023	\$1,307.18
				2022	\$1,644.57
				2021	\$964.87
				2020	\$1,551.61
				2019	\$48.14
				2018	\$1.50
				2016	\$73.51
				2015	\$9.82
				2014	\$0.30
				2013	\$130.85
				2012	\$160.34
				2011	\$120.51
				2010	\$12.24
				2008	(\$2.92)
				2007	\$0.36
				2005	\$64.48
				2004	\$53.53
				1999	\$27.61
		48-4180-27103	Refund Interest Revenue	2024	(\$32.52)
				Fund Total:	\$144,581.51



District Fund Account Description Year Period Revenue

District Total: \$144,581.51

District Total:		\$144,581.51
Totals by Year:	2024	(\$32.52)
	2023	\$114,621.58
	2022	\$16,964.89
	2021	\$5,320.87
	2020	\$6,323.03
	2019	\$170.95
	2018	\$4.35
	2016	\$172.15
	2015	\$21.73
	2014	\$0.62
	2013	\$254.88
	2012	\$298.84
	2011	\$216.86
	2010	\$21.31
	2008	(\$2.52)
	2007	\$0.58
	2005	\$98.83
	2004	\$80.65
	2002	\$5.75
	1999	\$38.68



District	Fund	Account	Description	Year	Period Revenue
LANE EI	DUCATIO	N SERVICE DISTRICT			
	05-0000	LANE EDUCATION S	ERVICE DISTRICT		
		05-0000-27101	Revenue	2023	\$26,397.65
				2022	\$3,569.09
				2021	\$1,007.52
				2020	\$1,096.25
				2019	\$32.36
				2018	\$0.74
				2016	\$25.93
				2015	\$3.21
				2014	\$0.08
				2013	\$31.63
				2012	\$35.34
				2011	\$24.27
				2010	\$2.35
				2008	\$0.11
				2007	\$0.05
				2005	\$8.66
				2004	\$6.80
				2002	\$1.44
				1999	\$2.77
		05-0000-27102	Interest Revenue	2023	\$304.51
				2022	\$383.12
				2021	\$223.18
				2020	\$356.49
				2019	\$12.69
				2018	\$0.39
				2016	\$19.33
				2015	\$2.64
				2014	\$0.08
				2013	\$33.36
				2012	\$40.93
				2011	\$30.35
				2010	\$3.15
				2008	(\$0.75)
				2007	\$0.10
				2005	\$16.25
				2004	\$13.42
				1999	\$6.91
		05-0000-27103	Refund Interest Revenue	2024	(\$7.50)
				Fund Total:	\$33,684.90



District Fund Account Description Year **Period Revenue District Total:** \$33,684.90 2024 (\$7.50) Totals by Year: 2023 \$26,702.16 2022 \$3,952.21 2021 \$1,230.70 2020 \$1,452.74 2019 \$45.05 2018 \$1.13 2016 \$45.26 2015 \$5.85 2014 \$0.16 2013 \$64.99 2012 \$76.27 2011 \$54.62 2010 \$5.50 2008 (\$0.64)2007 \$0.15 2005 \$24.91

2004

2002

1999

\$20.22

\$1.44

\$9.68



District	Fund	Account	Description	Year	Period Revenue
LINCOL	N COUN	TY SCHOOL DISTRICT 143			
	45-4143	B LINCOLN COUNTY SCHOOL DIS			
		45-4143-27101	Revenue	2023	\$861.97
				2022	\$116.53
				2021	\$33.54
				2020	\$37.17
				2019	\$1.07
				2018	\$0.02
				2016	\$0.89
				2015	\$0.11
				2013	\$1.10
				2012	\$1.22
				2011	\$0.91
				2010	\$0.09
				2008	\$0.00
				2005	\$0.31
				2004	\$0.21
				2002	\$0.05
				1999	\$0.09
		45-4143-27102	Interest Revenue	2023	\$9.95
				2022	\$12.49
				2021	\$7.42
				2020	\$12.08
				2019	\$0.41
				2018	\$0.01
				2016	\$0.66
				2015	\$0.09
				2013	\$1.16
				2012	\$1.42
				2011	\$1.14
				2010	\$0.12
				2008	(\$0.03)
				2005	\$0.59
				2003	\$0.39 \$0.42
					\$0.42
		45-4143-27103	Refund Interest Revenue	1999 2024	(\$0.26)
				Fund Total:	\$1,103.18
	45-4165	LINCOLN COUNTY SCHOOL DIS	STRICT 165	i dila iotal.	ψ1,100.10
		45-4165-27101	Revenue	2004	\$0.02
				2002	\$0.01
				1999	\$0.01
		45-4165-27102	Interest Revenue	2004	\$0.05
				1999	\$0.02
				Fund Total:	\$0.11

Page 1



District Fund Period Revenue Account Description Year \$1,103.29 **District Total:** 2024 Totals by Year: (\$0.26) 2023 \$871.92 2022 \$129.02 2021 \$40.96 2020 \$49.25 2019 \$1.48 2018 \$0.03 2016 \$1.55 2015 \$0.20 2013 \$2.26 2012 \$2.64 2011 \$2.05 2010 \$0.21 2008 (\$0.03)2005 \$0.90 2004 \$0.70

2002

1999

\$0.06

\$0.35



District	Fund	Account	Description	Year	Period Revenue
LINN-BE	ENTON-L	INCOLN ESD			
	45-417	LINN-BENTON-LINCOLN ESD			
		45-4170-27101	Revenue	2023	\$105.06
				2022	\$14.24
				2021	\$4.06
				2020	\$4.41
				2019	\$0.11
				2016	\$0.10
				2015	\$0.01
				2013	\$0.13
				2012	\$0.15
				2011	\$0.10
				2010	\$0.01
				2008	\$0.00
				2005	\$0.04
				2004	\$0.03
				2002	\$0.01
				1999	\$0.01
		45-4170-27102	Interest Revenue	2023	\$1.20
				2022	\$1.53
				2021	\$0.91
				2020	\$1.44
				2019	\$0.04
				2016	\$0.07
				2015	\$0.01
				2013	\$0.13
				2012	\$0.17
				2011	\$0.13
				2010	\$0.01
				2008	(\$0.01)
				2005	\$0.07
				2004	\$0.06
				1999	\$0.03
		45-4170-27103	Refund Interest Revenue	2024	(\$0.02)
				Fund Total:	\$134.24



District Fund Period Revenue Account Description Year \$134.24 **District Total:** 2024 (\$0.02) Totals by Year: 2023 \$106.26 2022 \$15.77 2021 \$4.97 2020 \$5.85 2019 \$0.15 2016 \$0.17 2015 \$0.02 2013 \$0.26 2012 \$0.32 2011 \$0.23 2010 \$0.02 2008 (\$0.01) 2005 \$0.11 2004 \$0.09

2002

1999

\$0.01

\$0.04



District	Fund	Account	Description	Year	Period Revenue
LOWELI	L SCHOO	DL DISTRICT 71			
	45-4071	LOWELL SCHOOL DISTRICT 71			
		45-4071-27101	Revenue	2023	\$5,426.85
				2022	\$731.75
				2021	\$206.74
				2020	\$216.00
				2019	\$6.37
				2018	\$0.14
				2016	\$3.97
				2015	\$0.48
				2014	\$0.01
				2013	\$4.66
				2012	\$5.54
				2011	\$3.77
				2010	\$0.36
				2008	\$0.01
				2007	\$0.01
				2005	\$1.30
				2004	\$1.13
				2002	\$0.25
				1999	\$0.44
		45-4071-27102	Interest Revenue	2023	\$62.63
				2022	\$78.58
				2021	\$45.80
				2020	\$70.26
				2019	\$2.50
				2018	\$0.08
				2016	\$2.97
				2015	\$0.40
				2014	\$0.01
				2013	\$4.92
				2012	\$6.40
				2011	\$4.71
				2010	\$0.47
				2008	(\$0.11)
				2007	\$0.01
				2005	\$2.44
				2004	\$2.23
				1999	\$1.11
		45-4071-27103	Refund Interest Revenue	2024	(\$1.49)
				Fund Total:	\$6,893.70



District Fund Period Revenue Account Description Year \$6,893.70 **District Total:** 2024 Totals by Year: (\$1.49) 2023 \$5,489.48 2022 \$810.33 2021 \$252.54 2020 \$286.26 2019 \$8.87 2018 \$0.22 2016 \$6.94 2015 \$0.88 2014 \$0.02 2013 \$9.58 2012 \$11.94 2011 \$8.48 2010 \$0.83 2008 (\$0.10)2007 \$0.02 2005

\$3.74

\$3.36

\$0.25

\$1.55

2004

2002

1999



District	Fund	Account	Description	Year	Period Revenue
MAPLE	TON SCH	OOL DISTRICT 32			
	45-4032	MAPLETON SCHOOL DISTRICT 32			
		45-4032-27101	Revenue	2023	\$3,096.44
		40 4002 27 101		2022	\$418.31
				2021	\$117.33
				2020	\$127.15
				2019	\$3.79
				2018	\$0.09
				2016	\$3.06
				2015	\$0.29
				2014	\$0.01
				2013	\$2.93
				2012	\$3.38
				2011	\$2.30
				2010	\$0.23
				2008	\$0.01
				2005	\$0.90
				2004	\$0.69
				2002	\$0.15
				1999	\$0.29
		45-4032-27102	Interest Revenue	2023	\$35.69
				2022	\$44.91
				2021	\$25.97
				2020	\$41.35
				2019	\$1.50
				2018	\$0.05
				2016	\$2.28
				2015	\$0.25
				2014	\$0.01
				2013	\$3.10
				2012	\$3.92
				2011	\$2.88
				2010	\$0.31
				2008	(\$0.07)
				2007	\$0.01
				2005	\$1.68
				2004	\$1.37
				1999	\$0.73
		45-4032-27103	Refund Interest Revenue	2024	(\$0.87)
				Fund Total:	\$3,942.42



District Fund Period Revenue Account Description Year \$3,942.42 **District Total:** 2024 (\$0.87) Totals by Year: 2023 \$3,132.13 2022 \$463.22 2021 \$143.30 2020 \$168.50 2019 \$5.29 2018 \$0.14 2016 \$5.34 2015 \$0.54 2014 \$0.02 2013 \$6.03 2012 \$7.30 2011 \$5.18 2010 \$0.54 2008 (\$0.06)2007 \$0.01 2005 \$2.58

2004

2002

1999

\$2.06

\$0.15

\$1.02



District	Fund	Account	Description	Year	Period Revenue
MARCO	LA SCHO	OOL DISTRICT 79J			
	45-4079	MARCOLA SCHOOL DISTRICT 79J			
		45-4079-27101	Revenue	2023	\$4,457.95
				2022	\$614.29
				2021	\$174.53
				2020	\$190.31
				2019	\$5.61
				2018	\$0.13
				2016	\$4.51
				2015	\$0.55
				2014	\$0.01
				2013	\$3.69
				2012	\$4.16
				2011	\$2.80
				2010	\$0.27
				2008	\$0.01
				2005	\$1.00
				2004	\$0.78
				2002	\$0.18
				1999	\$0.44
		45-4079-27102	Interest Revenue	2023	\$51.43
				2022	\$65.92
				2021	\$38.65
				2020	\$61.89
				2019	\$2.20
				2018	\$0.07
				2016	\$3.36
				2015	\$0.46
				2014	\$0.01
				2013	\$3.89
				2012	\$4.82
				2011	\$3.51
				2010	\$0.36
				2008	(\$0.08)
				2007	\$0.01
				2005	\$1.88
				2004	\$1.55
				1999	\$1.10
		45-4079-27103	Refund Interest Revenue	2024	(\$1.30)
				Fund Total:	\$5,700.95



District Fund Period Revenue Account Description Year \$5,700.95 **District Total:** (\$1.30) 2024 Totals by Year: 2023 \$4,509.38 2022 \$680.21 2021 \$213.18

2020

2019

2018

2016

2015

2014

2013

2012

2011

2010

2008

2007

2005

2004

2002

1999

\$252.20

\$7.81

\$0.20

\$7.87

\$1.01

\$0.02

\$7.58

\$8.98

\$6.31

\$0.63

(\$0.07)

\$0.01

\$2.88

\$2.33

\$0.18

\$1.54



District	Fund	Account	Description	Year	Period Revenue
MCKEN	ZIE SCHO	OOL DISTRICT 68			
	45-4068	MCKENZIE SCHOOL DISTRICT 68			
		45-4068-27101	Revenue	2023	\$6,057.42
				2022	\$782.01
				2021	\$215.34
				2020	\$271.63
				2019	\$8.02
				2018	\$0.18
				2016	\$9.37
				2015	\$1.15
				2014	\$0.03
				2013	\$11.76
				2012	\$13.31
				2011	\$8.82
				2010	\$0.85
				2008	\$0.03
				2007	\$0.02
				2005	\$3.18
				2004	\$2.54
				2002	\$0.56
				1999	\$1.07
		45-4068-27102	Interest Revenue	2023	\$69.88
				2022	\$83.93
				2021	\$47.67
				2020	\$88.33
				2019	\$3.15
				2018	\$0.10
				2016	\$6.98
				2015	\$0.97
				2014	\$0.03
				2013	\$12.41
				2012	\$15.41
				2011	\$11.03
				2010	\$1.15
				2008	(\$0.28)
				2007	\$0.04
				2005	\$5.98
				2004	\$5.01
				1999	\$2.66
		45-4068-27103	Refund Interest Revenue	2024	(\$1.82)
				Fund Total:	\$7,739.92



District Fund Period Revenue Account Description Year \$7,739.92 **District Total:** 2024 Totals by Year: (\$1.82) 2023 \$6,127.30 2022 \$865.94 2021 \$263.01 2020 \$359.96 2019 \$11.17 2018 \$0.28 2016 \$16.35 2015 \$2.12 2014 \$0.06 2013 \$24.17 2012 \$28.72 2011 \$19.85 2010 \$2.00 2008 (\$0.25) 2007 \$0.06 2005 \$9.16

2004

2002

1999

\$7.55

\$0.56

\$3.73



District	Fund	Account	Description	Year	Period Revenue
MONRO	E SCHO	OL DISTRICT 1J			
	45-4102	MONROE SCHOOL DISTRICT 1J			
		45-4102-27101	Revenue	2023	\$275.04
				2022	\$37.02
				2021	\$10.46
				2020	\$11.38
				2019	\$0.34
				2018	\$0.01
				2016	\$0.23
				2015	\$0.03
				2013	\$0.27
				2012	\$0.30
				2011	\$0.22
				2010	\$0.02
				2008	\$0.00
				2005	\$0.08
				2004	\$0.06
				2002	\$0.02
				1999	\$0.03
		45-4102-27102	Interest Revenue	2023	\$3.19
				2022	\$3.98
				2021	\$2.31
				2020	\$3.72
				2019	\$0.12
				2018	\$0.01
				2016	\$0.16
				2015	\$0.03
				2013	\$0.29
				2012	\$0.35
				2011	\$0.27
				2010	\$0.03
				2008	(\$0.02)
				2005	\$0.15
				2004	\$0.13
				1999	\$0.09
		45-4102-27103	Refund Interest Revenue	2024	(\$0.08)
				Fund Total:	\$350.24



District Fund Account Description Year **Period Revenue** \$350.24 **District Total:** 2024 Totals by Year: (\$0.08)2023 \$278.23 2022 \$41.00 2021 \$12.77 2020 \$15.10 2019 \$0.46 2018 \$0.02 2016 \$0.39 2015 \$0.06 2013 \$0.56 2012 \$0.65 2011 \$0.49 2010 \$0.05 2008 (\$0.02)2005 \$0.23 2004 \$0.19

2002

1999

\$0.02

\$0.12



District	Fund	Account	Description	Year	Period Revenue
OAKRID	GE SCH	OOL DISTRICT 76			
	45-4076	OAKRIDGE SCHOOL DISTRICT 76			
		45-4076-27101	Revenue	2023	\$5,590.87
				2022	\$785.93
				2021	\$218.41
				2020	\$238.47
				2019	\$7.06
				2018	\$0.16
				2016	\$5.70
				2015	\$0.69
				2014	\$0.02
				2013	\$6.88
				2012	\$7.87
				2011	\$4.99
				2010	\$0.47
				2008	\$0.02
				2007	\$0.02
				2005	\$1.96
				2004	\$1.64
				2002	\$0.36
				1999	\$0.74
		45-4076-27102	Interest Revenue	2023	\$64.49
				2022	\$84.37
				2021	\$48.39
				2020	\$77.56
				2019	\$2.77
				2018	\$0.08
				2016	\$4.25
				2015	\$0.57
				2014	\$0.02
				2013	\$7.26
				2012	\$9.11
				2011	\$6.24
				2010	\$0.65
				2008	(\$0.17)
				2007	\$0.02
				2007	\$3.67
				2003	\$3.24
				1999	\$1.84
		45-4076-27103	Refund Interest Revenue	2024	(\$1.63)
				Fund Total:	\$7,184.99



District Fund Period Revenue Account Description Year \$7,184.99 **District Total:** 2024 Totals by Year: (\$1.63) 2023 \$5,655.36 2022 \$870.30 2021 \$266.80 2020 \$316.03 2019 \$9.83 2018 \$0.24 2016 \$9.95 2015 \$1.26 2014 \$0.04 2013 \$14.14 2012 \$16.98 2011 \$11.23 2010 \$1.12 2008 (\$0.15)2007 \$0.04 2005 \$5.63

2004

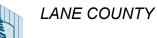
2002

1999

\$4.88

\$0.36

\$2.58



District	Fund	Account	Description	Year	Period Revenue
PLEASA	NT HILL	SCHOOL DISTRICT 1			
	45-400	PLEASANT HILL SC	HOOL DISTRICT 1		
		45-4001-27101	Revenue	2023	\$15,073.85
				2022	\$2,156.73
				2021	\$604.63
				2020	\$643.55
				2019	\$18.40
				2018	\$0.45
				2016	\$15.16
				2015	\$1.85
				2014	\$0.05
				2013	\$17.55
				2012	\$19.49
				2011	\$13.46
				2010	\$1.35
				2008	\$0.06
				2007	\$0.03
				2005	\$5.56
				2004	\$4.25
				2002	\$0.85
				1999	\$1.66
		45-4001-27102	Interest Revenue	2023	\$173.90
				2022	\$231.47
				2021	\$133.93
				2020	\$209.28
				2019	\$7.21
				2018	\$0.24
				2016	\$11.30
				2015	\$1.53
				2014	\$0.04
				2013	\$18.52
				2012	\$22.57
				2011	\$16.82
				2010	\$1.83
				2008	(\$0.46)
				2007	\$0.06
				2005	\$10.43
				2004	\$8.40
				1999	\$4.15
		45-4001-27103	Refund Interest Revenue	2024	(\$4.41)
				Fund Total:	\$19,425.74



District Fund Period Revenue Account Description Year \$19,425.74 **District Total:** 2024 Totals by Year: (\$4.41) 2023 \$15,247.75 2022 \$2,388.20 2021 \$738.56 2020 \$852.83 2019 \$25.61 2018 \$0.69 2016 \$26.46 2015 \$3.38 2014 \$0.09 2013 \$36.07 2012 \$42.06 2011 \$30.28 2010 \$3.18 2008 (\$0.40)2007 \$0.09 2005 \$15.99

2004

2002

1999

\$12.65

\$0.85

\$5.81



District	Fund	Account	Description	Year	Period Revenue
SIUSLA	w scho	OL DISTRICT 97J			
	45-4097	SIUSLAW SCHOOL DISTRICT 97J			
		45-4097-27101	Revenue	2023	\$31,171.81
				2022	\$4,218.68
				2021	\$1,196.91
				2020	\$1,289.54
				2019	\$38.09
				2018	\$1.04
				2016	\$36.63
				2015	\$4.52
				2014	\$0.12
				2013	\$45.71
				2012	\$51.36
				2011	\$35.78
				2010	\$3.63
				2008	\$0.14
				2007	\$0.08
				2005	\$11.63
				2004	\$9.31
				2002	\$1.96
				1999	\$3.97
		45-4097-27102	Interest Revenue	2023	\$359.64
				2022	\$452.88
				2021	\$265.13
				2020	\$419.33
				2019	\$14.93
				2018	\$0.55
				2016	\$27.29
				2015	\$3.72
				2014	\$0.11
				2013	\$48.21
				2012	\$59.46
				2011	\$44.74
				2010	\$4.90
				2008	(\$1.01)
				2007	\$0.13
				2005	\$21.83
				2004	\$18.38
				1999	\$9.93
		45-4097-27103	Refund Interest Revenue	2024	(\$8.83)
				Fund Total:	\$39,862.23



District Fund Period Revenue Account Description Year \$39,862.23 **District Total:** 2024 Totals by Year: (\$8.83) 2023 \$31,531.45 2022 \$4,671.56 2021 \$1,462.04 2020 \$1,708.87 2019 \$53.02 2018 \$1.59 2016 \$63.92 2015 \$8.24 2014 \$0.23 2013 \$93.92 2012 \$110.82 2011 \$80.52 2010 \$8.53 2008 (\$0.87) 2007 \$0.21 2005 \$33.46

2004

2002

1999

\$27.69

\$1.96

\$13.90



District	Fund	Account	Description	Year	Period Revenue
SOUTH	LANE SC	HOOL DISTRICT 45J			
	45-4045	SOUTH LANE SCHOOL DISTRICT 45J			
		45-4045-27101	Revenue	2023	\$36,073.66
				2022	\$4,864.48
				2021	\$1,374.41
				2020	\$1,493.52
				2019	\$41.64
				2018	\$1.02
				2016	\$37.27
				2015	\$4.13
				2014	\$0.11
				2013	\$42.61
				2012	\$46.13
				2011	\$32.45
				2010	\$3.19
				2008	\$0.14
				2007	\$0.08
				2005	\$11.78
				2004	\$9.27
				2002	\$2.01
				1999	\$2.76
		45-4045-27102	Interest Revenue	2023	\$416.14
				2022	\$522.20
				2021	\$304.44
				2020	\$485.69
				2019	\$16.32
				2018	\$0.54
				2016	\$27.79
				2015	\$3.41
				2014	\$0.10
				2013	\$44.96
				2012	\$53.39
				2011	\$40.59
				2010	\$4.30
				2008	(\$1.03)
				2007	\$0.13
				2007	\$22.12
				2004	\$18.29
				1999	\$6.90
		45-4045-27103	Refund Interest Revenue	2024	(\$10.21)
				Fund Total:	\$45,996.73



District Fund Period Revenue Account Description Year \$45,996.73 **District Total:** 2024 (\$10.21) Totals by Year: 2023 \$36,489.80 2022 \$5,386.68 2021 \$1,678.85 2020 \$1,979.21 2019 \$57.96 2018 \$1.56 2016 \$65.06 2015 \$7.54 2014 \$0.21 2013 \$87.57 2012 \$99.52 2011 \$73.04 2010 \$7.49 2008 (\$0.89)2007 \$0.21 2005 \$33.90

2004

2002

1999

\$27.56

\$2.01

\$9.66



LANE

District	Fund	Account	Description	Year	Period Revenue
SPRING	FIELD SO	CHOOL DISTRICT 19			
	45-4019	SPRINGFIELD SCHOOL DISTRICT 19			
		45-4019-27101	Revenue	2023	\$119,209.96
				2022	\$16,260.49
				2021	\$4,557.97
				2020	\$5,009.52
				2019	\$148.25
				2018	\$3.41
				2016	\$120.86
				2015	\$14.75
				2014	\$0.37
				2013	\$141.20
				2012	\$160.16
				2011	\$110.68
				2010	\$10.48
				2008	\$0.46
				2007	\$0.25
				2005	\$38.28
				2004	\$30.55
				2002	\$6.41
				1999	\$13.25
		45-4019-27102	Interest Revenue	2023	\$1,375.23
				2022	\$1,745.50
				2021	\$1,009.59
				2020	\$1,629.04
				2019	\$58.10
				2018	\$1.80
				2016	\$90.06
				2015	\$12.17
				2014	\$0.35
				2013	\$148.96
				2012	\$185.41
				2011	\$138.41
				2010	\$14.14
				2008	(\$3.37)
				2007	\$0.43
				2005	\$71.86
				2004	\$60.31
				1999	\$33.07
		45-4019-27103	Refund Interest Revenue	2024	(\$34.20)
				Fund Total:	\$152,374.16



District Fund Account Description Year **Period Revenue District Total:** \$152,374.16 2024 Totals by Year: (\$34.20) 2023 \$120,585.19 2022 \$18,005.99 2021 \$5,567.56 2020 \$6,638.56 2019 \$206.35 2018 \$5.21 2016 \$210.92 2015 \$26.92 2014 \$0.72 2013 \$290.16 2012 \$345.57 2011 \$249.09 2010 \$24.62 2008 (\$2.91) 2007 \$0.68

2005

2004

2002

1999

\$110.14

\$90.86

\$6.41

\$46.32



LANE COUNTY

District	Fund	Account	Description	Year	Period Revenue
LANE C	OUNTY I	METROPOLITAN WW SER DISTICT			
	81-810	I LC METROPOLITAN WW SERVICE D	ISTRICT		
		81-8101-27101	Revenue	1999	\$1.34
		81-8101-27102	Interest Revenue	1999	\$2.07
				Fund Total:	\$3.41
				District Total:	\$3.41
				Totals by Year: 1999	\$3.41



LANE COUNTY

District	Fund	Account	Description	Year	Period Revenue
LANE C	OUNTY I	MWWSDIL			
	81-810	2 LANE COUNTY METRO WASTEWA	ATER IN LIEU OF		
		81-8102-27101	Revenue	1999	\$0.10
		81-8102-27102	Interest Revenue	1999	\$0.15
				Fund Total:	\$0.25
				District Total:	\$0.25
				Totals by Year: 1999	\$0.25



District	Fund	Account	Description	Year	Period Revenue
PORT O	F SIUSL	AW			
	75-000	PORT OF SIUSLAW			
		75-0000-27101	Revenue	2023	\$1,159.77
				2022	\$157.01
				2021	\$44.58
				2020	\$48.23
				2019	\$1.44
				2018	\$0.03
				2016	\$1.16
				2015	\$0.13
				2013	\$1.47
				2012	\$1.65
				2011	\$1.13
				2010	\$0.11
				2008	\$0.00
				2005	\$0.39
				2004	\$0.30
				2002	\$0.06
				1999	\$0.11
		75-0000-27102	Interest Revenue	2023	\$8.21
				2022	\$10.51
				2021	\$6.20
				2020	\$9.75
				2019	\$0.34
				2018	\$0.01
				2016	\$0.53
				2015	\$0.07
				2013	\$0.96
				2012	\$1.17
				2011	\$0.87
				2010	\$0.09
				2008	(\$0.04)
				2005	\$0.45
				2004	\$0.37
				1999	\$0.18
		75-0000-27103	Refund Interest Revenue	2024	(\$0.33)
				Fund Total:	\$1,456.91



District Fund Period Revenue Account Description Year \$1,456.91 **District Total:** 2024 (\$0.33) Totals by Year: 2023 \$1,167.98 2022 \$167.52 2021 \$50.78 2020 \$57.98 2019 \$1.78 2018 \$0.04 2016 \$1.69 2015 \$0.20 2013 \$2.43 2012 \$2.82 2011 \$2.00 2010 \$0.20 2008 (\$0.04)2005 \$0.84

2004

2002

1999

\$0.67

\$0.06

\$0.29



District	Fund	Account	Description	Year	Period Revenue
WESTE	RN LANE	AMBULANCE DISTRICT			
	65-0000	WESTERN LANE AMBU	ULANCE DISTRICT		
		65-0000-27101	Revenue	2023	\$5,614.01
				2022	\$760.05
				2021	\$215.45
				2020	\$233.01
				2019	\$6.90
				2018	\$0.16
				2016	\$5.58
				2015	\$0.69
				2014	\$0.02
				2013	\$7.10
				2012	\$7.94
				2011	\$4.01
				2010	\$0.38
				2008	\$0.02
				2005	\$1.01
				2004	\$0.60
				2002	\$0.12
				1999	\$0.24
		65-0000-27102	Interest Revenue	2023	\$39.83
				2022	\$50.77
				2021	\$29.96
				2020	\$47.15
				2019	\$1.67
				2018	\$0.05
				2016	\$2.56
				2015	\$0.35
				2014	\$0.01
				2013	\$4.60
				2012	\$5.64
				2011	\$3.10
				2010	\$0.32
				2008	(\$0.12)
				2007	\$0.01
				2005	\$1.16
				2004	\$0.73
				1999	\$0.37
		65-0000-27103	Refund Interest Revenue	2024	(\$1.59)
				Fund Total:	\$7,043.86



District Fund Period Revenue Account Description Year \$7,043.86 **District Total:** 2024 Totals by Year: (\$1.59) 2023 \$5,653.84 2022 \$810.82 2021 \$245.41 2020 \$280.16 2019 \$8.57 2018 \$0.21 2016 \$8.14 2015 \$1.04 2014 \$0.03 2013 \$11.70 2012 \$13.58 2011 \$7.11

2010

2008

2007

2005

2004

2002

1999

\$0.70

(\$0.10)

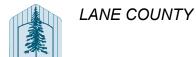
\$0.01

\$2.17

\$1.33

\$0.12

\$0.61



District	Fund	Account	Description	Year	Period Revenue
DEARB	ORN ISL	AND WATER CONTROL DISTR	ICT		
	68-9010	DEARBORN ISLAND WAT	ER CONTROL DISTRICT		
		68-9010-27101	Revenue	2020	\$0.71
				2019	\$0.02
				2016	\$0.03
				2013	\$0.04
				2012	\$0.06
				2011	\$0.05
		68-9010-27102	Interest Revenue	2020	\$0.14
				2016	\$0.01
				2013	\$0.03
				2012	\$0.05
				2011	\$0.03
				Fund Total:	\$1.17
				District Total:	\$1.17
				Totals by Year: 2020	\$0.85
				2019	\$0.02
				2016	\$0.04
				2013	\$0.07
				2012	\$0.11
				2011	\$0.08



District	Fund	Account	Description		Year	Period Revenue
DEXTER	SANITA	RY DISTRICT				
	74-0000	DEXTER SANITARY DISTRICT				
		74-0000-27101	Revenue		2023	\$62.96
					2022	\$6.40
					2021	\$1.77
					2020	\$1.87
					2019	\$0.05
					2013	\$0.06
					2012	\$0.06
					2011	\$0.04
					2008	\$0.00
					2005	\$0.01
		74-0000-27102	Interest Revenue		2023	\$0.44
					2022	\$0.40
					2021	\$0.22
					2020	\$0.37
					2019	\$0.01
					2013	\$0.04
					2012	\$0.05
					2011	\$0.03
					2008	\$0.00
					2005	\$0.01
					2004	\$0.01
		74-0000-27103	Refund Interest Revenue		2024	(\$0.01)
				Fund	d Total:	\$74.79
				Distric	t Total:	\$74.79
				Totals by Year:	2024	(\$0.01)
					2023	\$63.40
					2022	\$6.80
					2021	\$1.99
					2020	\$2.24
					2019	\$0.06
					2013	\$0.10
					2012	\$0.11
					2011	\$0.07
					2008	\$0.00
					2005	\$0.02
				1		



LANE COUNTY

District	Fund	Account	Description		Year	Period Revenue
FERTILE	DISTRIC	CT IMPROVEMENT				
	68-6830	FERTILE DISTRICT IMPROVEMENT				
		68-6830-27101	Revenue		2021	\$0.19
					2020	\$0.22
					2016	\$0.01
					2013	\$0.01
					2012	\$0.01
					2011	\$0.01
		68-6830-27102	Interest Revenue		2020	\$0.02
					2013	\$0.01
					2012	\$0.01
				Fund	Total:	\$0.49
				District	Total:	\$0.49
			То	tals by Year:	2021	\$0.19
					2020	\$0.24
					2016	\$0.01
					2013	\$0.02
					2012	\$0.02
					2011	\$0.01



District	Fund	Account	Description	Year	Period Revenue
M S PAR	RK COMI	MUNITY RELATIONS PROG	RAM		
	57-000	0 M S PARK COMMUNITY	Y RELATIONS FEE		
		57-0000-27101	Revenue	2023	\$147.13
				2022	\$20.67
				2021	\$6.06
				2020	\$6.63
				2019	\$0.20
				2016	\$0.17
				2015	\$0.03
				2013	\$0.28
				2012	\$0.32
				2011	\$0.22
				2010	\$0.02
				2008	\$0.00
				2005	\$0.11
				2004	\$0.09
				2002	\$0.02
				1999	\$0.02
		57-0000-27102	Interest Revenue	2023	\$1.04
				2022	\$1.37
				2021	\$0.83
				2020	\$1.36
				2019	\$0.04
				2016	\$0.07
				2015	\$0.01
				2013	\$0.18
				2012	\$0.23
				2011	\$0.18
				2010	\$0.02
				2008	(\$0.01)
				2005	\$0.13
				2004	\$0.12
				1999	\$0.04
		57-0000-27103	Refund Interest Revenue	2024	(\$0.05)
				Fund Total:	\$187.53



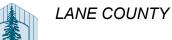
District Fund Period Revenue Account Description Year \$187.53 **District Total:** 2024 (\$0.05) Totals by Year: 2023 \$148.17 2022 \$22.04 2021 \$6.89 2020 \$7.99 2019 \$0.24 2016 \$0.24 2015 \$0.04 2013 \$0.46 2012 \$0.55 2011 \$0.40 2010 \$0.04 2008 (\$0.01) 2005 \$0.24 2004 \$0.21

2002

1999

\$0.02

\$0.06



District	Fund	Account	Description		Year	Period Revenue
UPPER \	WILLAME	ETTE SOIL & WATER				_
	68-6885	UPPER WILLAMETTE SOIL & WATER				
		68-6885-27101	Revenue		2023	\$7,722.29
					2022	\$1,044.58
					2021	\$295.20
		68-6885-27102	Interest Revenue		2023	\$54.78
					2022	\$69.81
					2021	\$41.06
		68-6885-27103	Refund Interest Revenue		2024	(\$0.50)
				Fund	Total:	\$9,227.22
				District	Total:	\$9,227.22
			•	Totals by Year:	2024	(\$0.50)
					2023	\$7,777.07
					2022	\$1,114.39
					2021	\$336.26

Page 1



District	Fund	Account	Description	Year	Period Revenue
COBUR	G URBAI	N RENEWAL DISTRICT			
	50-500	6 COBURG URBAN REN	IEWAL AGENCY		
		50-5006-27101	Revenue	2023	\$1,388.17
				2022	\$185.20
				2021	\$47.85
				2020	\$57.13
				2019	\$1.71
				2018	\$0.04
				2016	\$1.37
				2015	\$0.12
				2013	\$1.14
				2012	\$1.99
				2011	\$1.42
				2010	\$0.14
				2008	\$0.01
				2005	\$0.66
				2004	\$0.49
		50-5006-27102	Interest Revenue	2023	\$9.81
				2022	\$12.38
				2021	\$6.66
				2020	\$11.54
				2019	\$0.40
				2018	\$0.01
				2016	\$0.63
				2015	\$0.06
				2013	\$0.74
				2012	\$1.42
				2011	\$1.09
				2010	\$0.11
				2008	(\$0.07)
				2005	\$0.77
				2004	\$0.59
		50-5006-27103	Refund Interest Revenue	2024	(\$0.39)
				Fund Total:	\$1,733.19



District Fund Period Revenue Account Description Year \$1,733.19 **District Total:** 2024 Totals by Year: (\$0.39)2023 \$1,397.98 2022 \$197.58 2021 \$54.51 2020 \$68.67 2019 \$2.11 2018 \$0.05 2016 \$2.00 2015 \$0.18 2013 \$1.88 2012 \$3.41 2011 \$2.51 2010 \$0.25 2008 (\$0.06)

2005

2004

\$1.43

\$1.08



District	Fund	Account	Description	Year	Period Revenue
COTTAGI	E GROV	/E URBAN RENEWAL			
	50-501°	1 COTTAGE GROVE URB	AN RENEWAL		
		50-5011-27101	Revenue	2002	\$0.19
				1999	\$0.30
		50-5011-27102	Interest Revenue	1999	\$0.46
				Fund Total:	\$0.95
				District Total:	\$0.95
				Totals by Year: 2002	\$0.19
				1999	\$0.76



District	Fund	Account	Description		Year	Period Revenue
CRESW	ELL URB	AN RENEWAL DISTRICT				
	50-5160	CRESWELL URBAN RENEWAL				
		50-5160-27101	Revenue		2023	\$384.61
					2022	\$34.76
					2021	\$4.05
					2020	\$2.63
		50-5160-27102	Interest Revenue		2023	\$2.72
					2022	\$2.33
					2021	\$0.57
					2020	\$0.55
		50-5160-27103	Refund Interest Revenue		2024	(\$0.03)
				Fund	Total:	\$432.19
				District	Total:	\$432.19
			-	Totals by Year:	2024	(\$0.03)
					2023	\$387.33
					2022	\$37.09
					2021	\$4.62
					2020	\$3.18



District	Fund	Account	Description	Year	Period Revenue
EUGENE	URBAN	RENEWAL DOWNTOWN			
	50-5031	EUGENE URBAN RENEWAL DOW	VNTOWN		
		50-5031-27101	Revenue	2023	\$8,338.90
				2022	\$1,186.48
				2021	\$329.37
				2020	\$365.93
				2019	\$10.73
				2018	\$0.26
				2016	\$8.53
				2015	\$1.03
				2014	\$0.03
				2013	\$10.17
				2012	\$11.35
				2011	\$8.26
				2010	\$0.79
				2008	\$0.03
				2007	\$0.02
				2005	\$3.40
				2004	\$3.54
				2002	\$0.86
				1999	\$1.34
		50-5031-27102	Interest Revenue	2023	\$59.13
				2022	\$79.27
				2021	\$45.78
				2020	\$74.03
				2019	\$2.60
				2018	\$0.08
				2016	\$3.91
				2015	\$0.52
				2014	\$0.02
				2013	\$6.59
				2012	\$8.07
				2011	\$6.35
				2010	\$0.65
				2008	(\$0.29)
				2007	\$0.02
				2005	\$3.92
				2004	\$4.29
				1999	\$2.05
		50-5031-27103	Refund Interest Revenue	2024	(\$2.49)
				Fund Total:	\$10,575.52



District Fund Period Revenue Account Description Year \$10,575.52 **District Total:** 2024 Totals by Year: (\$2.49) 2023 \$8,398.03 2022 \$1,265.75 2021 \$375.15 2020 \$439.96 2019 \$13.33 2018 \$0.34 2016 \$12.44 2015 \$1.55 2014 \$0.05 2013 \$16.76 2012 \$19.42 2011 \$14.61 2010 \$1.44 2008 (\$0.26) 2007 \$0.04 2005 \$7.32

2004

2002

1999

\$7.83

\$0.86

\$3.39



District	Fund	Account	Description	Year	Period Revenue
EUGEN	E URBAN	I RENEWAL RIVERF	RONT		
	50-5033	B EUGENE URBAN	I RENEWAL RIVERFRONT		
		50-5033-27101	Revenue	2023	\$13,115.93
				2022	\$1,455.98
				2021	\$391.66
				2020	\$434.94
				2019	\$11.63
				2018	\$0.24
				2016	\$7.96
				2015	\$0.77
				2014	\$0.02
				2013	\$6.70
				2012	\$5.86
				2011	\$3.80
				2010	\$0.35
				2008	\$0.01
				2005	\$1.04
				2004	\$0.88
				2002	\$0.17
				1999	\$0.39
		50-5033-27102	Interest Revenue	2023	\$93.00
				2022	\$97.27
				2021	\$54.48
				2020	\$87.97
				2019	\$2.82
				2018	\$0.08
				2016	\$3.65
				2015	\$0.39
				2014	\$0.01
				2013	\$4.36
				2012	\$4.17
				2011	\$2.92
				2010	\$0.29
				2008	(\$0.11)
				2007	\$0.01
				2005	\$1.20
				2004	\$1.07
				1999	\$0.61
		50-5033-27103	Refund Interest Revenue	2024	(\$3.04)
				Fund Total:	\$15,789.48



District Fund Period Revenue Account Description Year \$15,789.48 **District Total:** 2024 Totals by Year: (\$3.04)2023 \$13,208.93 2022 \$1,553.25 2021 \$446.14 2020 \$522.91 2019 \$14.45 2018 \$0.32 2016 \$11.61 2015 \$1.16 2014 \$0.03 2013 \$11.06 2012 \$10.03 2011 \$6.72 2010 \$0.64 2008 (\$0.10)2007 \$0.01 2005 \$2.24

2004

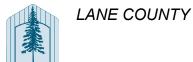
2002

1999

\$1.95

\$0.17

\$1.00



District	Fund	Account	Description	Year	Period Revenue
SPRING	FIELD EC	CONOMIC DEVELOPMENT AGENCY	,		
	50-5056	S SPRINGFIELD DOWNTOWN URE	BAN RENEWAL		
		50-5056-27101	Revenue	2023	\$5,941.66
				2022	\$687.95
				2021	\$109.58
				2020	\$119.43
				2019	\$3.39
				2018	\$0.08
				2016	\$1.52
				2015	\$0.17
				2014	\$0.01
				2013	\$1.45
				2012	\$0.94
				2011	\$0.76
				2010	\$0.07
				2008	\$0.00
		50-5056-27102	Interest Revenue	2023	\$42.16
				2022	\$45.97
				2021	\$15.24
				2020	\$24.16
				2019	\$0.82
				2018	\$0.03
				2016	\$0.71
				2015	\$0.09
				2013	\$0.95
				2012	\$0.66
				2011	\$0.58
				2010	\$0.06
				2008	(\$0.01)
		50-5056-27103	Refund Interest Revenue	2024	(\$0.98)
				Fund Total:	\$6,997.45
	50-5057	GLENWOOD URBAN RENEWAL			
		50-5057-27101	Revenue	2023	\$4,710.39
				2022	\$621.94
				2021	\$151.28
				2020	\$151.28
				2019	\$4.33
				2018	\$0.10
				2016	\$3.55
				2015	\$0.43
				2014	\$0.01
				2013	\$3.91
				2012	\$4.40
				2011	\$1.24
				2010	\$0.11
				2008	\$0.01
				2005	\$0.18
		50-5057-27102	Interest Revenue	2023	\$33.39
				2022	\$41.58
				2021	\$21.05
				2020	\$30.60
				2020 2019	\$30.60 \$1.05



District Fund	Account	Description	Year	Period Revenue
	50-5057-27102	Interest Revenue	2016	\$1.62
			2015	\$0.22
			2014	\$0.01
			2013	\$2.54
			2012	\$3.13
			2011	\$0.95
			2010	\$0.10
			2008	(\$0.06)
			2005	\$0.20
	50-5057-27103	Refund Interest Revenue	2024	(\$1.10)
			Fund Total:	\$5,788.47
			District Total:	\$12,785.92
			Totals by Year: 2024	(\$2.08)
			2023	\$10,727.60
			2022	\$1,397.44
			2021	\$297.15
			2020	\$325.47
			2019	\$9.59
			2018	\$0.24
			2016	\$7.40
			2015	\$0.91
			2014	\$0.03
			2013	\$8.85
			2012	\$9.13
			2011	\$3.53
			2010	\$0.34
			2008	(\$0.06)
			2005	\$0.38





District	Fund	Account	Description	Year	Period Revenue
URBAN	RENEWA	AL AGENCY OF CITY OF FLORENCE			
	50-5043	FLORENCE URBAN RENEWAL			
		50-5043-27101	Revenue	2023	\$2,378.76
				2022	\$323.36
				2021	\$77.45
				2020	\$80.09
				2019	\$2.34
				2018	\$0.05
				2016	\$1.43
				2015	\$0.16
				2013	\$1.56
				2012	\$1.55
				2011	\$1.24
				2010	\$0.11
				2008	\$0.00
		50-5043-27102	Interest Revenue	2023	\$16.86
				2022	\$21.63
				2021	\$10.77
				2020	\$16.21
				2019	\$0.55
				2018	\$0.02
				2016	\$0.66
				2015	\$0.08
				2013	\$1.02
				2012	\$1.11
				2011	\$0.95
				2010	\$0.09
				2008	(\$0.03)
		50-5043-27103	Refund Interest Revenue	2024	(\$0.57)
				Fund Total:	\$2,937.45
				District Total:	\$2,937.45
				Totals by Year: 2024	(\$0.57)
				2023	\$2,395.62
				2022	\$344.99
				2021	\$88.22
				2020	\$96.30
				2019	\$2.89
				2018	\$0.07
				2016	\$2.09
				2015	\$0.24
				2013	\$2.58
				2012	\$2.66
				2012	\$2.00 \$2.19
				2010	\$0.20
				2008	(\$0.03)



District	Fund	Account	Description	Year	Period Revenue
VENETA	URBAN	RENEWAL AGENCY			
	50-5061	VENETA URBAN RENEWAL AGENCY			
		50-5061-27101	Revenue	2023	\$2,914.77
				2022	\$401.51
				2021	\$112.37
				2020	\$113.03
				2019	\$3.31
				2018	\$0.07
				2016	\$2.61
				2015	\$0.34
				2014	\$0.01
				2013	\$3.57
				2012	\$4.03
				2011	\$2.82
				2010	\$0.27
				2008	\$0.01
				2005	\$0.93
				2004	\$0.73
				2002	\$0.15
				1999	\$0.26
		50-5061-27102	Interest Revenue	2023	\$20.65
				2022	\$26.84
				2021	\$15.63
				2020	\$22.86
				2019	\$0.81
				2018	\$0.02
				2016	\$1.19
				2015	\$0.17
				2014	\$0.01
				2013	\$2.31
				2012	\$2.87
				2011	\$2.17
				2010	\$0.22
				2008	(\$0.09)
				2007	\$0.01
				2005	\$1.08
				2004	\$0.89
				1999	\$0.41
		50-5061-27103	Refund Interest Revenue	2024	(\$0.79)
				Fund Total:	\$3,658.05



District Fund Period Revenue Account Description Year \$3,658.05 **District Total:** 2024 (\$0.79) Totals by Year: 2023 \$2,935.42 2022 \$428.35 2021 \$128.00 2020 \$135.89 2019 \$4.12 2018 \$0.09 2016 \$3.80 2015 \$0.51 2014 \$0.02 2013 \$5.88 2012 \$6.90 2011 \$4.99 2010 \$0.49 2008 (\$0.08)2007 \$0.01

2005

2004

2002

1999

\$2.01

\$1.62

\$0.15

\$0.67



District	Fund	Account	Description		Year	Period Revenue
CRESW	ELL WAT	ER CONTROL DISTRICT				
	67-6707	CRESWELL WATER CONTROL DIST	RICT			
		67-6707-27101	Revenue		2023	\$5.47
					2022	\$2.29
					2021	\$0.66
					2020	\$0.51
					2019	\$0.01
		67-6707-27102	Interest Revenue		2023	\$0.01
					2022	\$0.13
					2021	\$0.07
					2020	\$0.11
				Fund	Total:	\$9.26
				District	Total:	\$9.26
				Totals by Year:	2023	\$5.48
					2022	\$2.42
					2021	\$0.73
					2020	\$0.62
					2019	\$0.01



District	Fund	Account	Description	Year	Period Revenue
JUNCTI	ON CITY	WATER CONTROL-SPEC	IAL		
	68-683	6 JUNCTION CITY WAT	ER CONTROL - SPECIAL DISTRICT		
		68-6836-27101	Revenue	2023	\$131.55
				2022	\$17.45
				2021	\$4.53
				2020	\$5.11
				2019	\$0.15
				2016	\$0.13
				2015	\$0.01
				2013	\$0.11
				2012	\$0.10
				2011	\$0.07
				2010	\$0.01
				2008	\$0.00
				2005	\$0.05
				2004	\$0.06
				2002	\$0.01
				1999	\$0.03
		68-6836-27102	Interest Revenue	2023	\$0.94
				2022	\$1.17
				2021	\$0.64
				2020	\$1.02
				2019	\$0.04
				2016	\$0.06
				2015	\$0.01
				2013	\$0.07
				2012	\$0.07
				2011	\$0.06
				2010	\$0.01
				2008	(\$0.01)
				2005	\$0.06
				2004	\$0.07
				1999	\$0.05
		68-6836-27103	Refund Interest Revenue	2024	(\$0.04)
				Fund Total:	\$163.59



District Fund Period Revenue Account Description Year \$163.59 **District Total:** 2024 (\$0.04) Totals by Year: 2023 \$132.49 2022 \$18.62 2021 \$5.17 2020 \$6.13 2019 \$0.19 2016 \$0.19 2015 \$0.02 2013 \$0.18 2012 \$0.17 2011 \$0.13 2010 \$0.02 2008 (\$0.01) 2005 \$0.11 2004 \$0.13

2002

1999

\$0.01

\$0.08



District	Fund	Account	Description	Year	Period Revenue
RIVER R	ROAD WA	ATER CONTROL SU	BDISTRICT 1		
	68-684	5 RIVER ROAD W	ATER CONTROL SUBDISTRICT 1		
		68-6845-27101	Revenue	2022	\$6.39
				2021	\$1.83
				2020	\$2.01
				2019	\$0.05
				2016	\$0.05
				2013	\$0.06
				2012	\$0.06
				2011	\$0.05
				2008	\$0.00
				2005	\$0.02
				2004	\$0.01
		68-6845-27102	Interest Revenue	2022	\$0.40
				2021	\$0.23
				2020	\$0.41
				2019	\$0.01
				2016	\$0.02
				2013	\$0.04
				2012	\$0.05
				2011	\$0.03
				2008	(\$0.01)
				2005	\$0.02
				2004	\$0.02
		00 0045 07400	D (11 (15	1999	\$0.01
		68-6845-27103	Refund Interest Revenue	2024	(\$0.01)
				Fund Total:	\$11.75
				District Total:	\$11.75
				Totals by Year: 2024	(\$0.01)
				2022	\$6.79
				2021	\$2.06
				2020	\$2.42
				2019	\$0.06
				2016	\$0.07
				2013	\$0.10
				2012	\$0.11
				2011	\$0.08
				2008	(\$0.01)
				2005	\$0.04
				2004	\$0.03
				1999	\$0.01
				1999	φυ.υ ι



District	Fund	Account	Description		Year	Period Revenue
BLUE RI	VER WA	TER DISTRICT				
	67-6705	BLUE RIVER WATER DISTRICT				
		67-6705-27101	Revenue		2023	\$66.48
					2022	\$8.66
					2021	\$2.13
					2020	\$3.28
					2019	\$0.08
					2016	\$0.07
					2015	\$0.01
					2013	\$0.09
					2012 2011	\$0.10 \$0.07
					2011	\$0.07 \$0.01
					2008	\$0.00
					2005	\$0.03
					2004	\$0.02
					1999	\$0.01
		67-6705-27102	Interest Revenue		2023	\$0.45
		0. 0.00 101			2022	\$0.60
					2021	\$0.29
					2020	\$0.68
					2019	\$0.03
					2016	\$0.03
					2013	\$0.06
					2012	\$0.07
					2011	\$0.06
					2008	(\$0.01)
					2005	\$0.03
					2004	\$0.03
					1999	\$0.01
		67-6705-27103	Refund Interest Revenue		2024	(\$0.02)
				Fund	d Total:	\$83.35
				Distric	t Total:	\$83.35
				Totals by Year:	2024	(\$0.02)
					2023	\$66.93
					2022	\$9.26
					2021	\$2.42
					2020	\$3.96
					2019	\$0.11
					2016	\$0.10
					2015	\$0.01
					2013	\$0.15
					2012	\$0.17
					2011	\$0.13
					2010	\$0.01
					2008	(\$0.01)
					2005	\$0.06
					2004	\$0.05
					1999	\$0.02
					1000	Ψ0.02



District	Fund	Account	Description	Year	Period Revenue
GLENW	OOD WA	TER DISTRICT			
	67-6710	GLENWOOD WATER DISTRICT			
		67-6710-27101	Revenue	2023	\$551.06
				2022	\$77.70
				2021	\$22.81
				2020	\$25.77
				2019	\$0.78
				2018	\$0.02
				2016	\$0.72
				2015	\$0.09
				2013	\$1.00
				2012	\$1.14
				2011	\$0.78
				2010	\$0.07
				2008	\$0.00
				2005	\$0.37
				2004	\$0.30
				2002	\$0.03
				1999	\$0.18
		67-6710-27102	Interest Revenue	2023	\$3.91
				2022	\$5.20
				2021	\$3.16
				2020	\$5.22
				2019	\$0.18
				2018	\$0.01
				2016	\$0.32
				2015	\$0.04
				2013	\$0.65
				2012	\$0.82
				2011	\$0.61
				2010	\$0.06
				2008	(\$0.03)
				2005	\$0.42
				2004	\$0.37
				1999	\$0.27
		67-6710-27103	Refund Interest Revenue	2024	(\$0.17)
				Fund Total:	\$703.86



District Fund Period Revenue Account Description Year \$703.86 **District Total:** (\$0.17) 2024 Totals by Year: 2023 \$554.97 2022 \$82.90 2021 \$25.97 2020 \$30.99 2019 \$0.96 2018 \$0.03 2016 \$1.04 2015 \$0.13 2013 \$1.65 2012 \$1.96 2011 \$1.39 2010 \$0.13 2008 (\$0.03)2005 \$0.79

2004

2002

1999

\$0.67

\$0.03

\$0.45



District	Fund	Account	Description		Year	Period Revenue
HECETA	WATER	PUD				
	67-6715	HECETA WATER PUD				
		67-6715-27101	Revenue		2015	\$0.04
					2013	\$0.46
					2012	\$0.58
					2011	\$0.40
					2010	\$0.04
					2008	\$0.00
					2005	\$0.16
					2004	\$0.14
					2002	\$0.02
					1999	\$0.08
		67-6715-27102	Interest Revenue		2015	\$0.03
					2013	\$0.30
					2012	\$0.41
					2011	\$0.30
					2010	\$0.04
					2008	(\$0.02)
					2005	\$0.18
					2004	\$0.16
					1999	\$0.12
				Fund	d Total:	\$3.44
				Distric	t Total:	\$3.44
				Totals by Year:	2015	\$0.07
					2013	\$0.76
					2012	\$0.99
					2011	\$0.70
					2010	\$0.08
					2008	(\$0.02)
					2005	\$0.34
					2004	\$0.30
					2002	\$0.02
					1999	\$0.20



District	Fund	Account	Description	Year	Period Revenue
JUNCTIO	ON CITY	WATER CONTROL	DISTRICT		
	68-683	JUNCTION CIT	WATER CONTROL DISTRICT		
		68-6835-27101	Revenue	2023	\$1,081.12
				2022	\$140.66
				2021	\$38.76
				2020	\$41.93
				2019	\$1.25
				2018	\$0.03
				2016	\$0.93
				2015	\$0.11
				2013	\$1.05
				2012	\$1.16
				2011	\$0.85
				2010	\$0.09
				2008	\$0.00
				2005	\$0.31
				2004	\$0.27
				2002	\$0.06
				1999	\$0.13
		68-6835-27102	Interest Revenue	2023	\$7.67
				2022	\$9.40
				2021	\$5.41
				2020	\$8.49
				2019	\$0.30
				2018	\$0.01
				2016	\$0.43
				2015	\$0.05
				2013	\$0.69
				2012	\$0.83
				2011	\$0.66
				2010	\$0.07
				2008	(\$0.03)
				2005	\$0.36
				2004	\$0.33
				1999	\$0.20
		68-6835-27103	Refund Interest Revenue	2024	(\$0.28)
				Fund Total:	\$1,343.30



District Fund Period Revenue Account Description Year \$1,343.30 **District Total:** 2024 Totals by Year: (\$0.28)2023 \$1,088.79 2022 \$150.06 2021 \$44.17 2020 \$50.42 2019 \$1.55 2018 \$0.04 2016 \$1.36 2015 \$0.16 2013 \$1.74 2012 \$1.99 2011 \$1.51 2010 \$0.16 2008 (\$0.03)2005 \$0.67 2004 \$0.60

2002

1999

\$0.06

\$0.33



LANE

MARCOLA WATER DISTRICT 67-6725 MARCOLA WATER DISTRICT 67-6725-27101 Revenue 2023 \$45.20 2022 \$6.14 2021 \$1.72 2020 \$1.87 2019 \$0.04	District	Fund	Account	Description	Year	Period Revenue
67-6725-27101 Revenue 2023 \$45.20 2022 \$6.14 2021 \$1.72 2020 \$1.87	MARCO	LA WATE	ER DISTRICT			
2022 \$6.14 2021 \$1.72 2020 \$1.87		67-6725	MARCOLA WATER DISTRICT			
2021 \$1.72 2020 \$1.87			67-6725-27101	Revenue	2023	\$45.20
2020 \$1.87						
2019 \$0.04						
2016 \$0.04						
2013 \$0.05						
2012 \$0.06						
2011 \$0.04						
2008 \$0.00						
2005 \$0.01						
2004 \$0.01			07 0705 07400			
67-6725-27102 Interest Revenue 2023 \$0.32			67-6725-27102	Interest Revenue		
2022 \$0.40						
2021 \$0.22						
2020 \$0.37						
2019 \$0.01 2016 \$0.02						
2016 \$0.02 2013 \$0.03						
2013 \$0.03						
2012 \$0.04						
2008 \$0.00						
2005 \$0.02						
2003 \$0.02						
1999 \$0.01						
			67-6725-27103	Refund Interest Revenue		
Fund Total: \$56.65					Fund Total	: \$56.65
District Total: \$56.65					District Total	: \$56.65
Totals by Year: 2024 (\$0.01)					Totals by Year: 2024	(\$0.01)
2023 \$45.52					2023	\$45.52
2022 \$6.54					2022	\$6.54
2021 \$1.94					2021	\$1.94
2020 \$2.24					2020	\$2.24
2019 \$0.05					2019	
2016 \$0.06						
2013 \$0.08						
2012 \$0.10						
2011 \$0.07						
2008 \$0.00						
2005 \$0.03						
2004 \$0.02						
1999 \$0.01						



District	Fund	Account	Description		Year	Period Revenue
MCKEN	ZIE PALI	SADES WATER SUPPLY CO	RP			
	67-6727	MCKENZIE PALISADES \	WATER SUPPLY CORP			
		67-6727-27101	Revenue		2023	\$21.10
					2022	\$2.96
					2021	\$0.87
					2020	\$0.95
					2019	\$0.03
					2016	\$0.02
					2013	\$0.02
					2012	\$0.01
					2011	\$0.01
					2005	\$0.01
					2004	\$0.01
					1999	\$0.01
		67-6727-27102	Interest Revenue		2023	\$0.14
					2022	\$0.19
					2021	\$0.11
					2020	\$0.17
					2016	\$0.01
					2013	\$0.01
					2012	\$0.01
					2011	\$0.01
					2005	\$0.01
					2004	\$0.01
					1999	\$0.01
		67-6727-27103	Refund Interest Revenue		2024	(\$0.01)
				Fund	d Total:	\$26.67
				Distric	t Total:	\$26.67
				Totals by Year:	2024	(\$0.01)
					2023	\$21.24
					2022	\$3.15
					2021	\$0.98
					2020	\$1.12
					2019	\$0.03
					2016	\$0.03
					2013	\$0.03
					2012	\$0.02
					2011	\$0.02
					2005	\$0.02
					2004	\$0.02
					1999	\$0.02
					1999	\$0.02



District	Fund	Account	Description	Year	Period Revenue
RAINBO	W WATE	R & FIRE DISTRICT			
	67-6735	RAINBOW WATER & FIRE DISTRICT			
		67-6735-27101	Revenue	2023	\$5,270.66
				2022	\$718.34
				2021	\$205.06
				2020	\$223.88
				2019	\$6.63
				2018	\$0.15
				2016	\$5.52
				2015	\$0.69
				2014	\$0.02
				2013	\$6.78
				2012	\$7.63
				2011	\$5.23
				2010	\$0.47
				2008	\$0.02
				2007	\$0.01
				2005	\$1.64
				2004	\$1.33
				2002	\$0.28
				1999	\$0.61
		67-6735-27102	Interest Revenue	2023	\$37.38
				2022	\$48.01
				2021	\$28.52
				2020	\$45.28
				2019	\$1.61
				2018	\$0.05
				2016	\$2.53
				2015	\$0.35
				2014	\$0.01
				2013	\$4.41
				2012	\$5.43
				2011	\$4.02
				2010	\$0.40
				2008	(\$0.17)
				2007	\$0.01
				2005	\$1.89
				2004	\$1.61
				1999	\$0.93
		67-6735-27103	Refund Interest Revenue	2024	(\$1.53)
				Fund Total:	\$6,635.69

Page 1



District Fund Account Description Year **Period Revenue** \$6,635.69 **District Total:** 2024 Totals by Year: (\$1.53) 2023 \$5,308.04 2022 \$766.35 2021 \$233.58 2020 \$269.16 2019 \$8.24 2018 \$0.20 2016 \$8.05 2015 \$1.04 2014 \$0.03 2013 \$11.19 2012 \$13.06 2011 \$9.25 2010 \$0.87 2008 (\$0.15)2007 \$0.02 2005 \$3.53

2004

2002

1999

\$2.94

\$0.28

\$1.54



District	Fund	Account	Description	Year	Period Revenue
RIVER F	ROAD WA	ATER DISTRICT			
	67-6740	RIVER ROAD WATER DISTRICT			
		67-6740-27101	Revenue	2023	\$3,508.42
				2022	\$478.52
				2021	\$136.76
				2020	\$150.15
				2019	\$4.46
				2018	\$0.10
				2016	\$3.66
				2015	\$0.46
				2014	\$0.01
				2013	\$4.66
				2012	\$5.18
				2011	\$3.50
				2010	\$0.33
				2008	\$0.01
				2005	\$1.33
				2004	\$1.09
				2002	\$0.24
				1999	\$0.50
		67-6740-27102	Interest Revenue	2023	\$24.84
				2022	\$31.98
				2021	\$19.04
				2020	\$30.37
				2019	\$1.08
				2018	\$0.03
				2016	\$1.68
				2015	\$0.23
				2014	\$0.01
				2013	\$3.01
				2012	\$3.68
				2011	\$2.69
				2010	\$0.27
				2008	(\$0.10)
				2007	\$0.01
				2005	\$1.53
				2004	\$1.32
				1999	\$0.76
		67-6740-27103	Refund Interest Revenue	2024	(\$1.03)
				Fund Total:	\$4,420.78

Page 1



District Fund Period Revenue Account Description Year \$4,420.78 **District Total:** 2024 Totals by Year: (\$1.03) 2023 \$3,533.26 2022 \$510.50 2021 \$155.80 2020 \$180.52 2019 \$5.54 2018 \$0.13 2016 \$5.34 2015 \$0.69 2014 \$0.02 2013 \$7.67 2012 \$8.86 2011 \$6.19 2010 \$0.60 2008 (\$0.09)2007 \$0.01 2005 \$2.86

2004

2002

1999

\$2.41

\$0.24

\$1.26



District	Fund	Account	Description		Year	Period Revenue
SHANGE	RI LA WA	TER DISTRICT				
	67-6900					
		67-6900-27101	Revenue		2023	\$188.38
					2022	\$25.66
					2021	\$7.36
					2020	\$8.03
					2019	\$0.24
					2018	\$0.01
					2016	\$0.20
					2015	\$0.03
					2013	\$0.24
					2012	\$0.28
					2011	\$0.19
					2010	\$0.01
		67-6900-27102	Interest Revenue		2023	\$1.33
					2022	\$1.73
					2021	\$1.03
					2020	\$1.64
					2019	\$0.05
					2016	\$0.08
					2015	\$0.01
					2013	\$0.16
					2012	\$0.20
					2011	\$0.14
					2010	\$0.01
		67-6900-27103	Refund Interest Revenue		2024	(\$0.05)
				Fund	d Total:	\$236.96
				Distric	t Total:	\$236.96
				Totals by Year:	2024	(\$0.05)
					2023	\$189.71
					2022	\$27.39
					2021	\$8.39
					2020	\$9.67
					2019	\$0.29
					2018	\$0.01
					2016	\$0.28
					2015	\$0.04
					2013	\$0.40
					2012	\$0.48
					2012	\$0.33
					2010	\$0.02





Totals by Year: 2024 (\$268,534. 2023 \$2,076,769. 2022 \$318,346. 2021 \$101,222. 2020 \$125,047. 2019 \$6,459. 2018 \$100. 2016 \$4,175. 2015 \$530. 2014 \$27. 2013 \$6,177. 2012 \$6,924. 2011 \$5,031. 2010 \$509. 2008 \$25. 2007 \$14. 2005 \$2,425.	istrict	Fund	Account	Description		Year	Period Revenue
2023 \$2,076,769. 2022 \$318,346. 2021 \$101,222. 2020 \$125,047. 2019 \$6,459. 2018 \$100. 2016 \$4,175. 2015 \$530. 2014 \$27. 2013 \$6,177. 2012 \$6,924. 2011 \$5,031. 2010 \$509. 2008 \$25. 2007 \$14. 2005 \$2,425.					Report	Total:	\$2,388,208.07
2023 \$2,076,769. 2022 \$318,346. 2021 \$101,222. 2020 \$125,047. 2019 \$6,459. 2018 \$100. 2016 \$4,175. 2015 \$530. 2014 \$27. 2013 \$6,177. 2012 \$6,924. 2011 \$5,031. 2010 \$509. 2008 \$25. 2007 \$14. 2005 \$2,425.					Totals by Year:	2024	(\$268,534.47)
2021 \$101,222. 2020 \$125,047. 2019 \$6,459. 2018 \$100. 2016 \$4,175. 2015 \$530. 2014 \$27. 2013 \$6,177. 2012 \$6,924. 2011 \$5,031. 2010 \$509. 2008 \$25. 2007 \$14. 2005 \$2,425.						2023	\$2,076,769.36
2020 \$125,047. 2019 \$6,459. 2018 \$100. 2016 \$4,175. 2015 \$530. 2014 \$27. 2013 \$6,177. 2012 \$6,924. 2011 \$5,031. 2010 \$509. 2008 \$25. 2007 \$14. 2005 \$2,425.						2022	\$318,346.20
2019 \$6,459. 2018 \$100. 2016 \$4,175. 2015 \$530. 2014 \$27. 2013 \$6,177. 2012 \$6,924. 2011 \$5,031. 2010 \$509. 2008 \$25. 2007 \$14. 2005 \$2,425.						2021	\$101,222.16
2018 \$100. 2016 \$4,175. 2015 \$530. 2014 \$27. 2013 \$6,177. 2012 \$6,924. 2011 \$5,031. 2010 \$509. 2008 \$25. 2007 \$14. 2005 \$2,425.						2020	\$125,047.77
2016 \$4,175. 2015 \$530. 2014 \$27. 2013 \$6,177. 2012 \$6,924. 2011 \$5,031. 2010 \$509. 2008 \$25. 2007 \$14. 2005 \$2,425.						2019	\$6,459.13
2015 \$530. 2014 \$27. 2013 \$6,177. 2012 \$6,924. 2011 \$5,031. 2010 \$509. 2008 \$25. 2007 \$14. 2005 \$2,425.						2018	\$100.00
2014 \$27. 2013 \$6,177. 2012 \$6,924. 2011 \$5,031. 2010 \$509. 2008 \$25. 2007 \$14. 2005 \$2,425.						2016	\$4,175.53
2013 \$6,177. 2012 \$6,924. 2011 \$5,031. 2010 \$509. 2008 \$25. 2007 \$14. 2005 \$2,425.						2015	\$530.10
2012 \$6,924. 2011 \$5,031. 2010 \$509. 2008 \$25. 2007 \$14. 2005 \$2,425.						2014	\$27.58
2011 \$5,031. 2010 \$509. 2008 \$25. 2007 \$14. 2005 \$2,425.						2013	\$6,177.13
2010 \$509. 2008 \$25. 2007 \$14. 2005 \$2,425.						2012	\$6,924.31
2008 \$25. 2007 \$14. 2005 \$2,425.						2011	\$5,031.39
2007 \$14. 2005 \$2,425.						2010	\$509.17
2005 \$2,425.						2008	\$25.00
						2007	\$14.30
2004 \$1,957.						2005	\$2,425.98
						2004	\$1,957.43

(End of Report)

2002

1999

\$100.00 \$900.00